

Vehicle Financing Market

November/2021

INFORMAÇÃO PÚBLICA

B3.COM.BR

1

INTRODUCTION



SNG (National Liens System) is a system that manages the financial restrictions on motor vehicles, and its main objective is to provide banks, lending firms, leasing companies and purchasing pool administrators with information about vehicles offered as collateral in a credit transaction.

After SNG was created, fraud involving credit transactions for vehicle financing in the Brazilian market was virtually extinguished.

This file contains detailed information on the performance of the Brazilian vehicle financing market and on the penetration of financing on vehicle sales (source: Fenabrave) and comes as a complement to the vision of the vehicle credit portfolio (source: Central Bank of Brazil).





AGENDA

VEHICLE FINANCING DATA

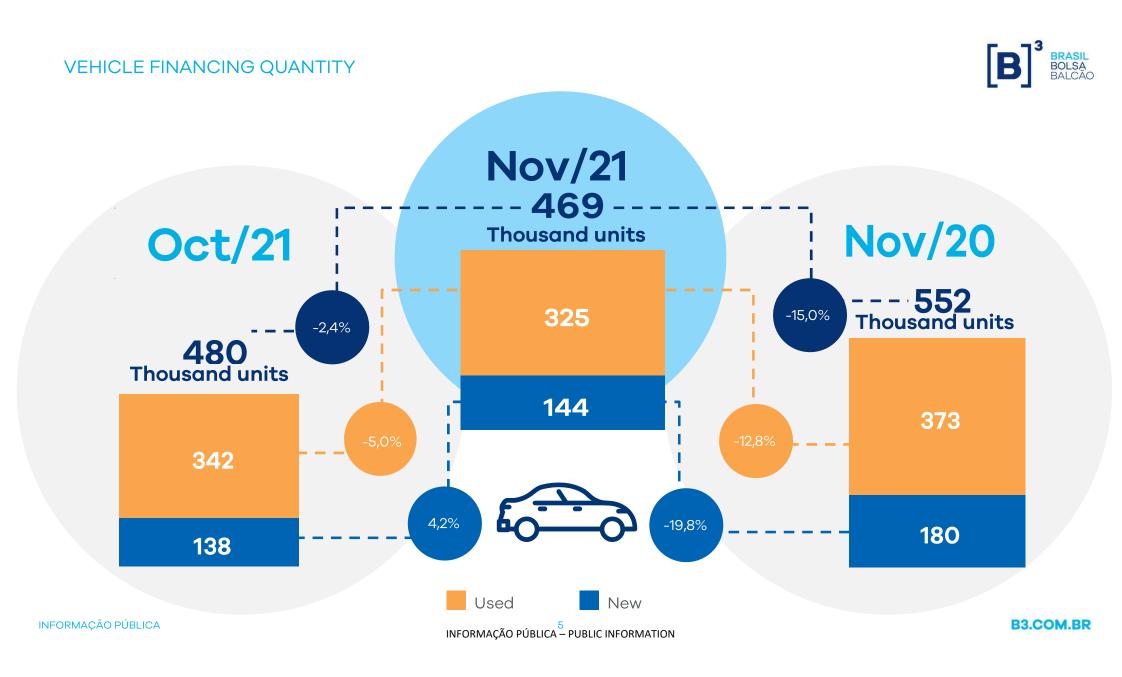
2 VEHICLE FINANCING VS. SALES

3 CREDIT DATA ON VEHICLE PURCHASE



VEHICLE FINANCING DATA

INFORMAÇÃO PÚBLICA

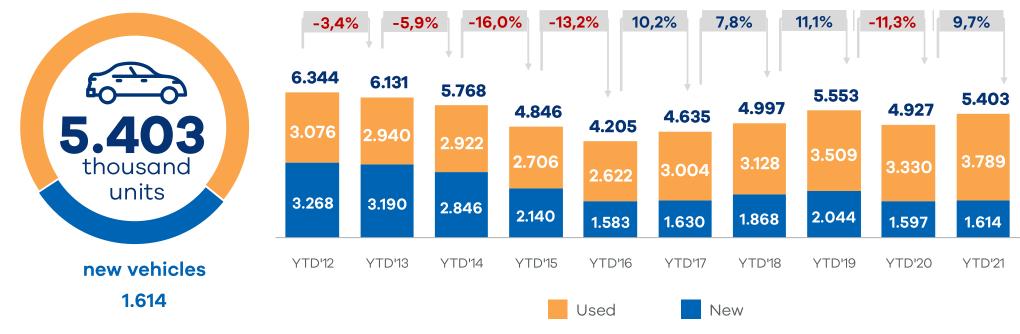


VEHICLE FINANCING QUANTITY | YTD 2021



used vehicles

3.789

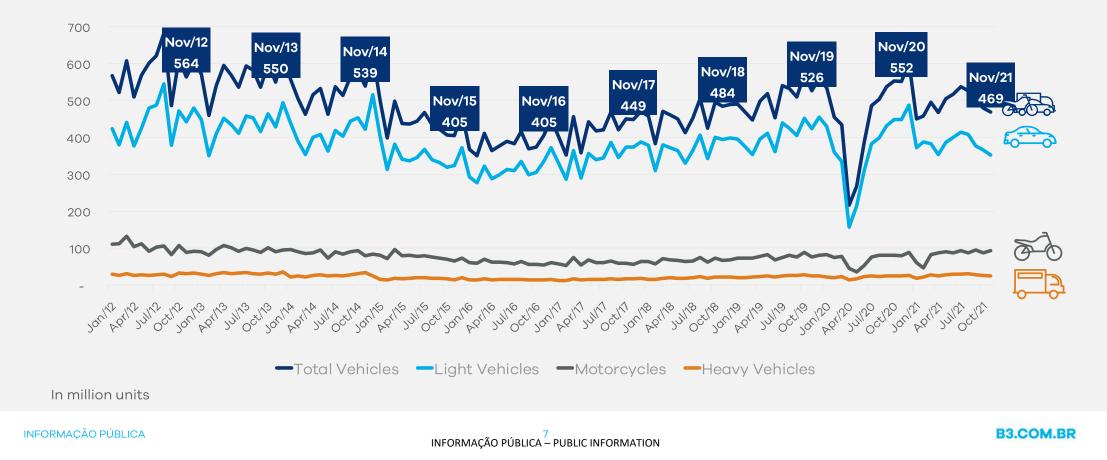


For YTD 2021 (until November), sales of financed vehicles totaled **5.403 thousand units**, including new and used vehicles comprising motorcycles, light and heavy vehicles. This figure showed a increase of **9,7%** over 2020. This is equivalent to **476 thousand units** more than last year.

VEHICLE FINANCING QUANTITY | FOR NOVEMBER



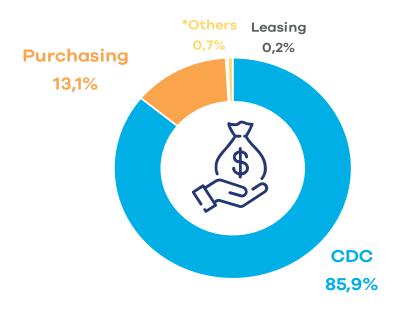
Evolution of the Vehicle Financing Market for the Months of November



VEHICLE FINANCING MODELS



Breakdown of vehicle financing models in November 2021

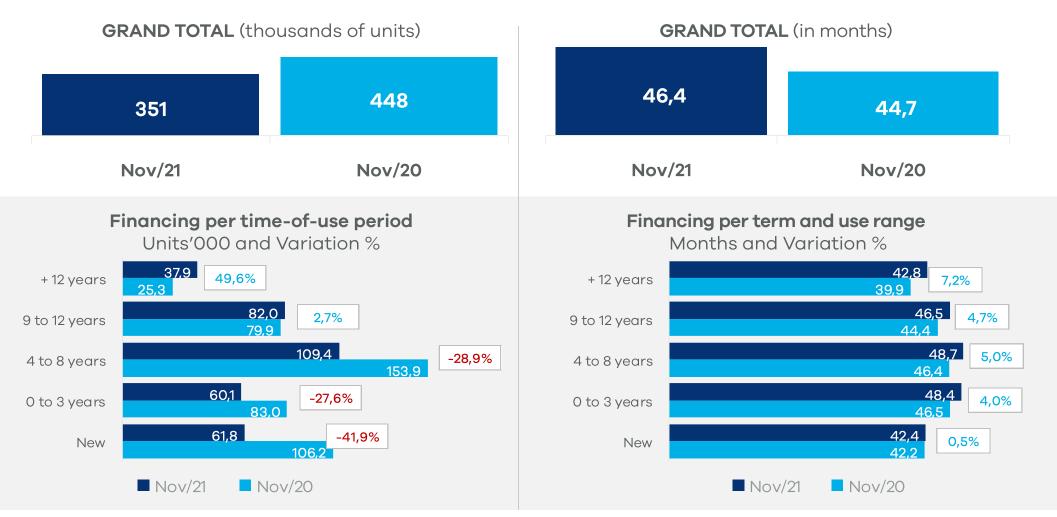


	UNITS'000 (MONTH/YEAR)			VARIATION %	
	Nov/21	Nov/20	Oct/21	Nov/21 vs. Nov/20	Nov/21 vs. Oct/21
CDC	403	492	416	-18,0%	-3,1%
Purchasing	62	57	60	9,0%	2,3%
Leasing	1	1	1	24,7%	55,7%
*Others	3	3	3	12,0%	-4,9%
Total	469	552	480	-15,0%	-2,4%
*Others: Reservation of Ownership and other financing modalities.					

CDC (Direct Consumer Credit) is the most representative financing model among the other models – purchasing pool, leasing and others. In November 2021 it showed an decrease of 18,0% compared to November in the previous year.

FINANCING PER TIME-OF-USE PERIOD AND PER TERM AND USE RANGE | LIGHT VEHICLES





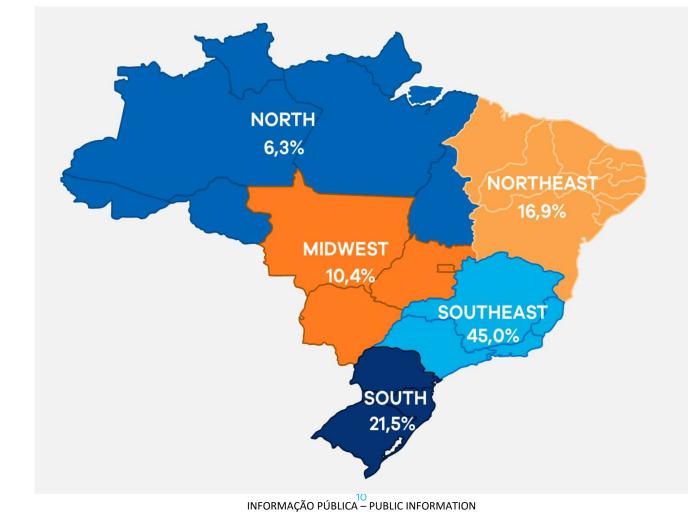
INFORMAÇÃO PÚBLICA

INFORMAÇÃO PÚBLICA – PUBLIC INFORMATION

FINANCING PER BRAZILIAN REGION | QUANTITY AND BREAKDOWN PER BRAZILIAN REGION



Breakdown per Brazilian Region (January - November 2021)

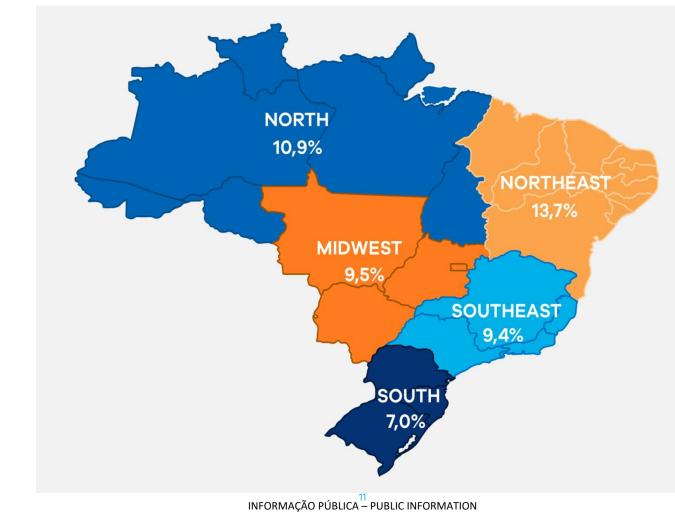


B3.COM.BR

INFORMAÇÃO PÚBLICA

B BRASIL BOLSA BALCÃO

FINANCING PER BRAZILIAN REGION | VARIATION % PER BRAZILIAN REGION 2021 VS 2020



Variation per Brazilian Region (Jan - Nov 2021 vs. Jan - Nov 2020)

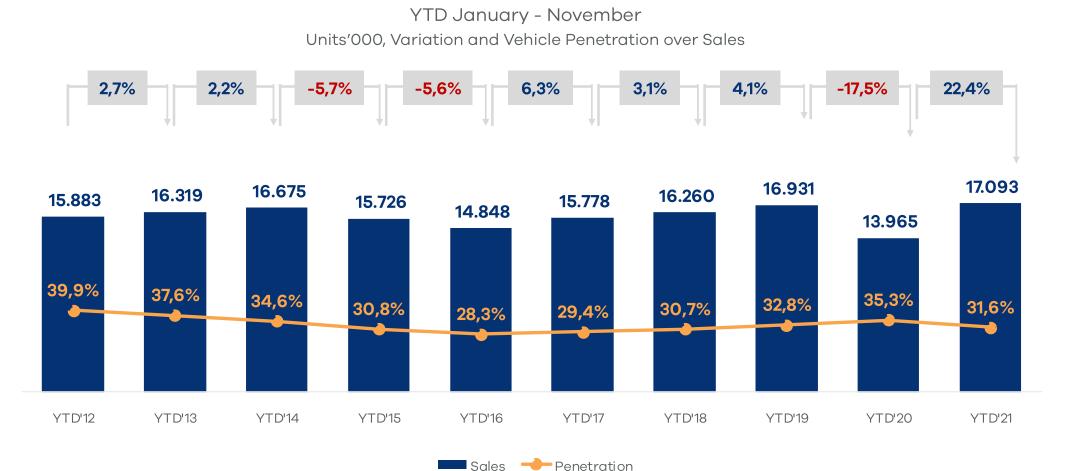
INFORMAÇÃO PÚBLICA



2 VEHICLE FINANCING VS. SALES

INFORMAÇÃO PÚBLICA

OPERATING PERFORMANCE | FINANCING VS. SALES | TOTAL VEHICLES



Source Sales: Fenabrave

INFORMAÇÃO PÚBLICA

INFORMAÇÃO PÚBLICA – PUBLIC INFORMATION

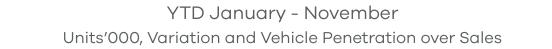
B3.COM.BR

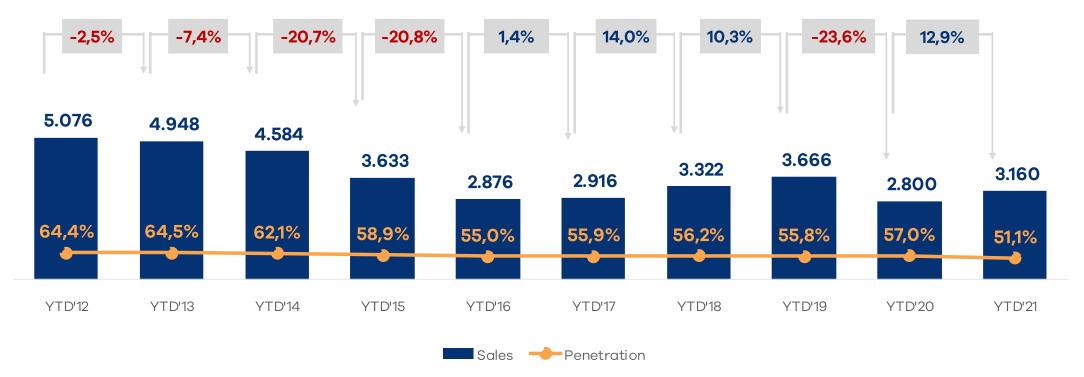
B

BRASIL BOLSA BALCÃO

OPERATING PERFORMANCE | FINANCING VS. SALES | NEW VEHICLES





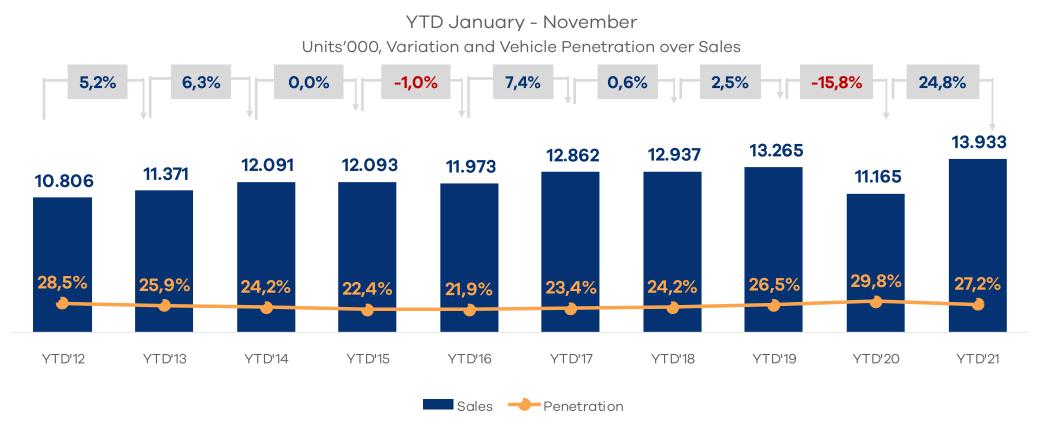


Source Sales: Fenabrave

INFORMAÇÃO PÚBLICA

INFORMAÇÃO PÚBLICA – PUBLIC INFORMATION

OPERATING PERFORMANCE | FINANCING VS. SALES | USED VEHICLES



Source Sales: Fenabrave

INFORMAÇÃO PÚBLICA

INFORMAÇÃO PÚBLICA – PUBLIC INFORMATION

B3.COM.BR

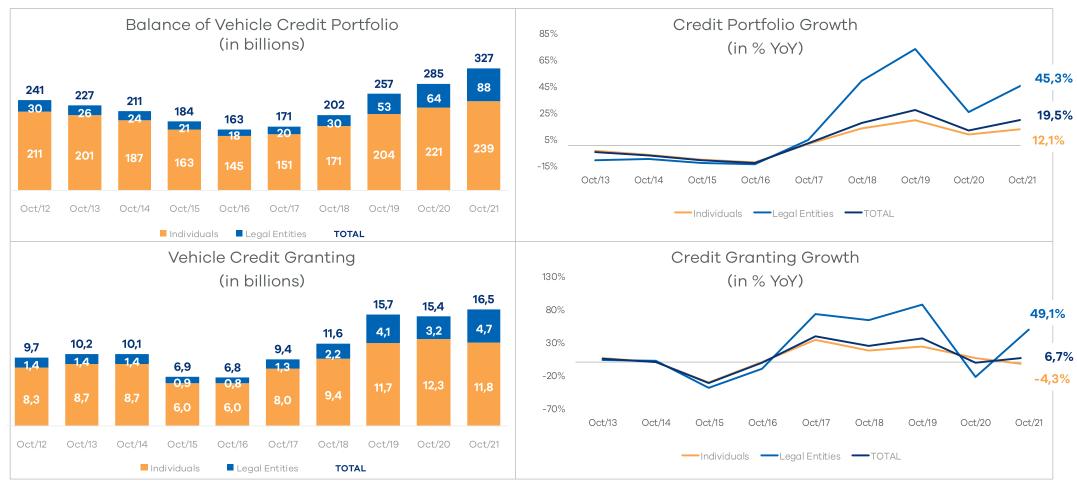
B



3 CREDIT DATA ON VEHICLE PURCHASE



VEHICLE CREDIT | TOTAL | OCTOBER

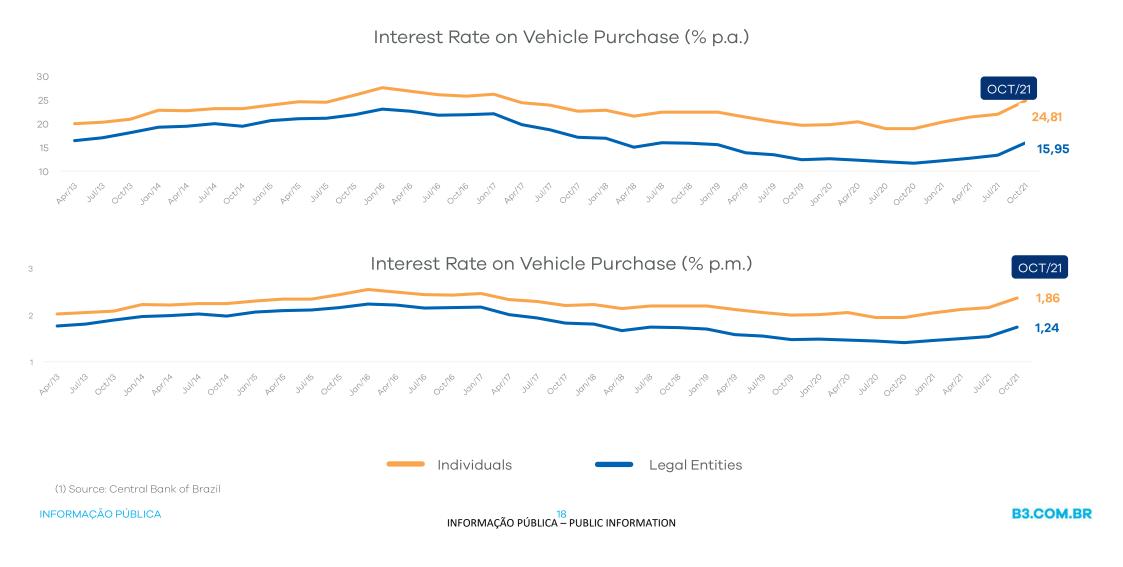


(1) Source: Central Bank of Brazil

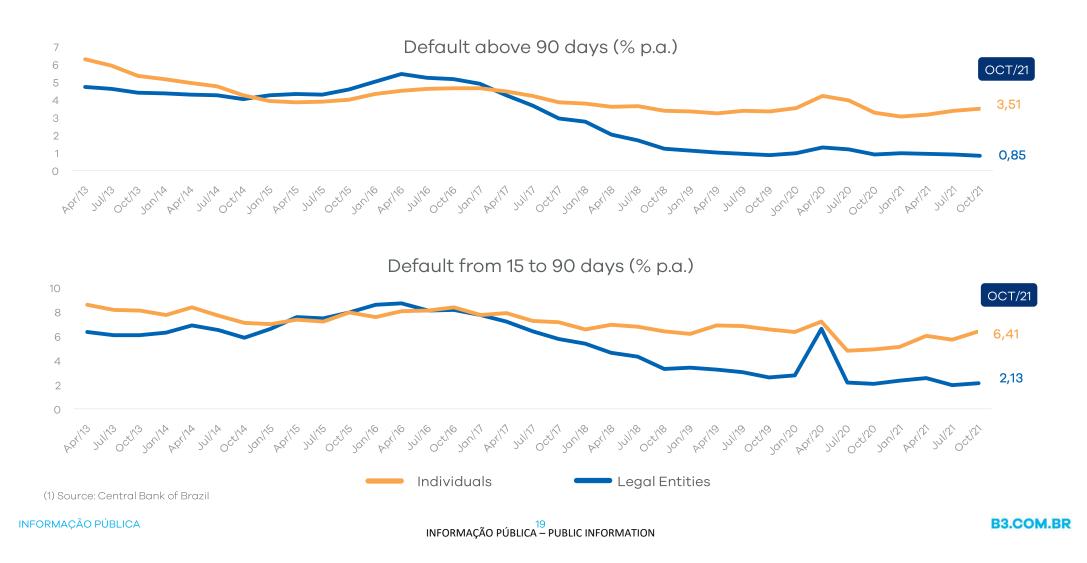
INFORMAÇÃO PÚBLICA

INFORMAÇÃO PÚBLICA – PUBLIC INFORMATION

INTEREST RATE ON VEHICLE PURCHASE | INDIVIDUALS VS. LEGAL ENTITIES | OCTOBER



DEFAULT ON VEHICLE FINANCING | INDIVIDUALS VS. LEGAL ENTITIES | OCTOBER





PLANEJAMENTO E INTELIGÊNCIA DE MERCADO | UNIDADE DE FINANCIAMENTOS