

### Vehicle Financing Market

January/2021

INFORMAÇÃO PÚBLICA 1 B3.COM.BR

### INTRODUCTION



The vehicle financing market structure was developed by B3 together with financial institutions as a solution to bring agility and security to the process of collateral provision in the Brazilian financial system.

SNG (National Liens System) is a system that manages the financial restrictions on motor vehicles, and its main objective is to provide banks, lending firms, leasing companies and purchasing pool administrators with information about vehicles offered as collateral in a credit transaction.

After SNG was created, fraud involving credit transactions for vehicle financing in the Brazilian market was virtually extinguished.

This file contains detailed information on the performance of the Brazilian vehicle financing market and on the penetration of financing on vehicle sales (source: Fenabrave) and comes as a complement to the vision of the vehicle credit portfolio (source: Central Bank of Brazil).



### **AGENDA**

- VEHICLE FINANCING DATA
- YEHICLE FINANCING VS. SALES
- 3 CREDIT DATA ON VEHICLE PURCHASE



### 1

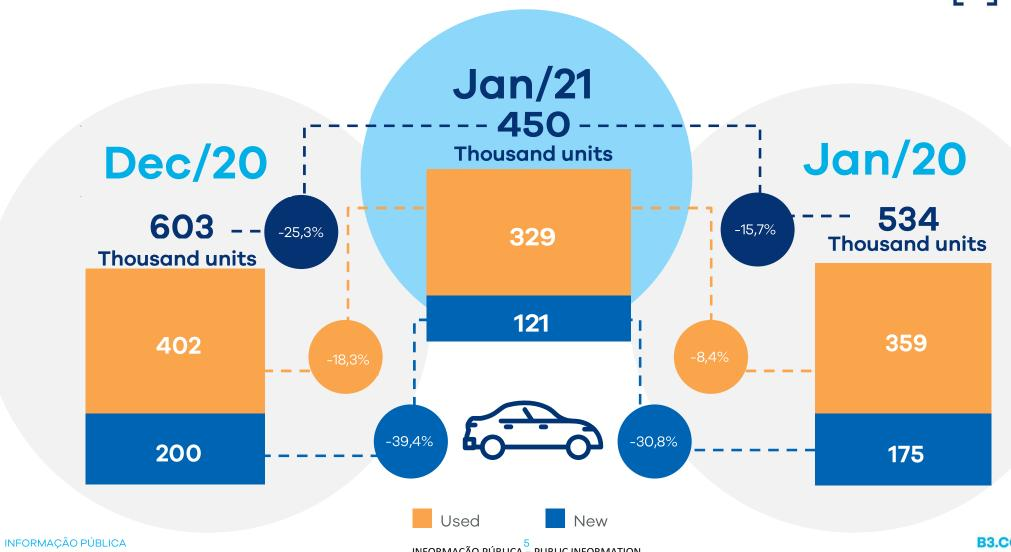
### VEHICLE FINANCING DATA

INFORMAÇÃO PÚBLICA

B3.COM.BR

### VEHICLE FINANCING QUANTITY

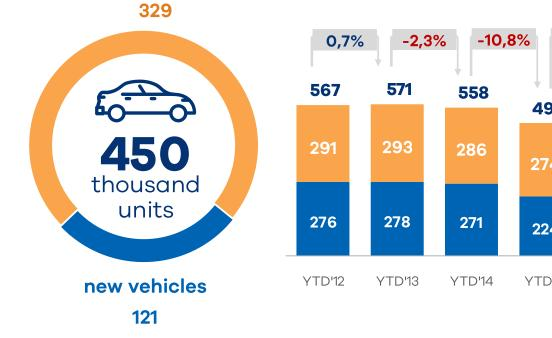


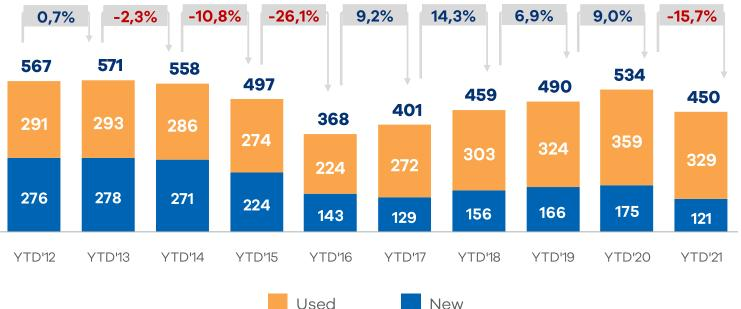


### VEHICLE FINANCING QUANTITY | YTD 2020







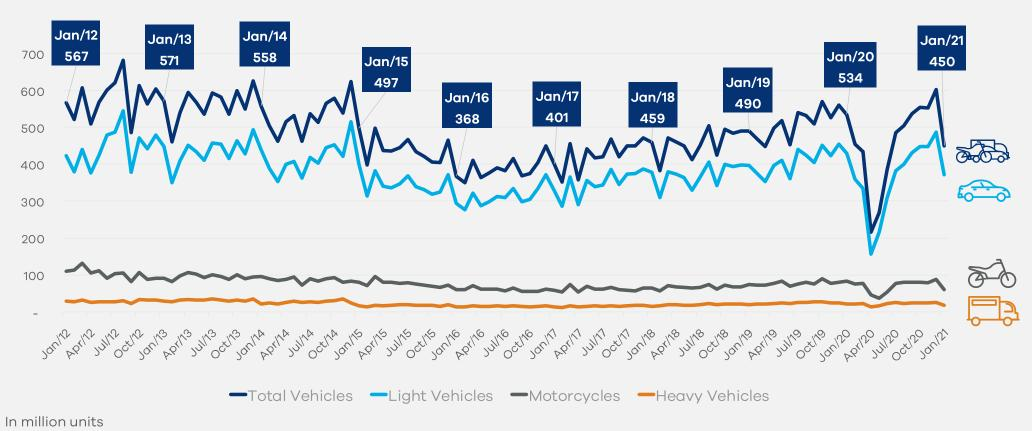


For YTD 2021 (until January), sales of financed vehicles totaled **450 thousand units**, including new and used vehicles comprising motorcycles, light and heavy vehicles. This figure showed a decrease of **-15,7%** over 2020. This is equivalent to **84 thousand units** less than last year.

### VEHICLE FINANCING QUANTITY | FOR JANUARY



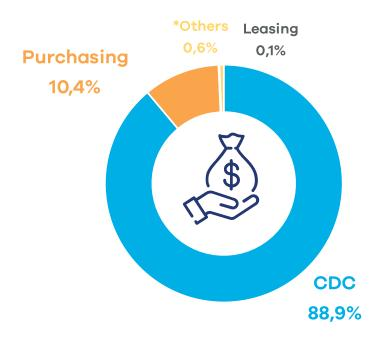
### Evolution of the Vehicle Financing Market for the Months of January



#### **VEHICLE FINANCING MODELS**



Breakdown of vehicle financing models in January 2020



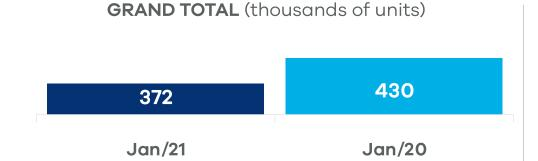
	UNITS'000 (MONTH/YEAR)			VARIATION %	
	Jan'21	Jan'20	Dec'20	Jan'21 vs. Jan'20	Jan'21 vs. Dec'20
CDC	400	475	536	-15,8%	-25,3%
Purchasing	47	54	62	-14,1%	-25,3%
Leasing	1	1	1	-32,4%	-47,2%
*Others	3	4	3	-27,6%	-22,5%
Total	450	534	603	-15,7%	-25,3%

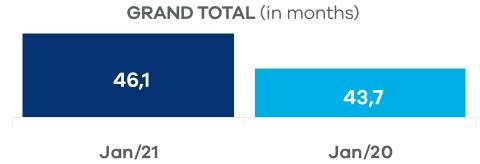
<sup>\*</sup>Others: Reservation of Ownership and other financing modalities.

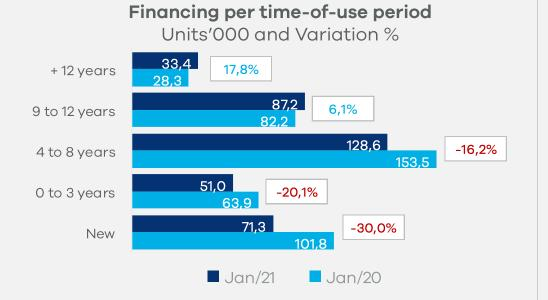
CDC (Direct Consumer Credit) is the most representative financing model among the other models – purchasing pool, leasing and others. In January 2021 it showed an decrease of -15,8% compared to January in the previous year.

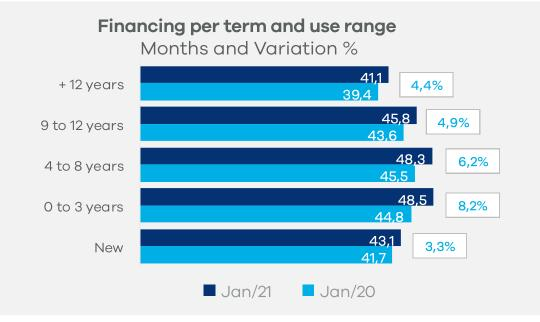
### FINANCING PER TIME-OF-USE PERIOD AND PER TERM AND USE RANGE | LIGHT VEHICLES







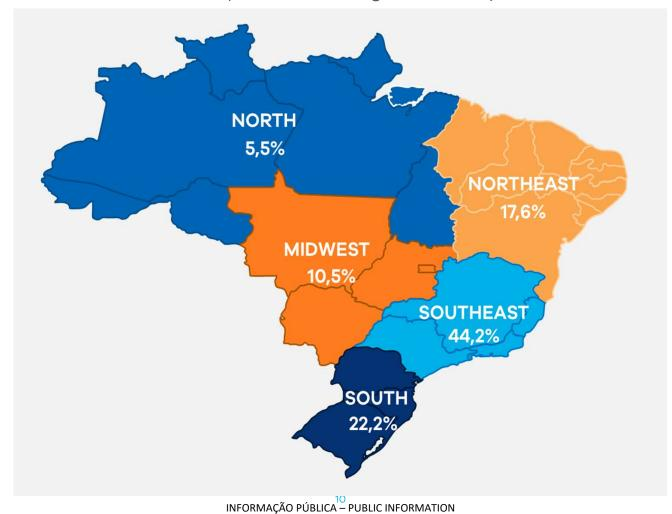








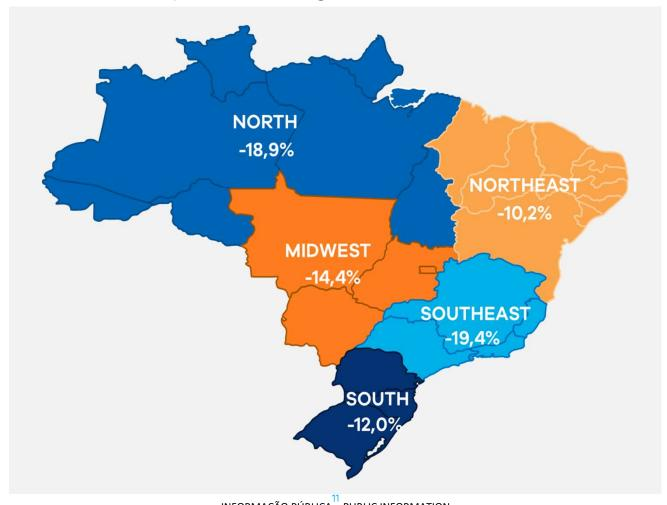
### Breakdown per Brazilian Region (January 2021)



### FINANCING PER BRAZILIAN REGION | VARIATION % PER BRAZILIAN REGION 2020 VS 2019 (JANUARY)



Variation per Brazilian Region (Jan 2021 vs. Jan 2020)





## 2

# VEHICLE FINANCING VS. SALES

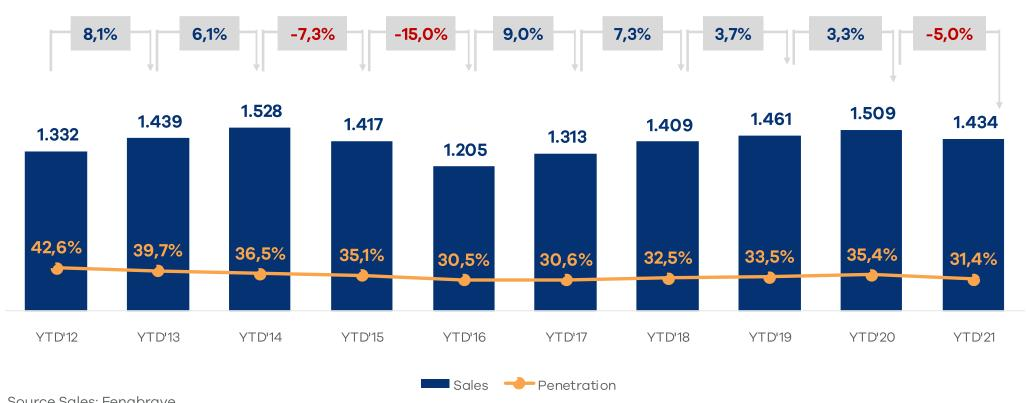
INFORMAÇÃO PÚBLICA

B3.COM.BR

#### OPERATING PERFORMANCE | FINANCING VS. SALES | TOTAL VEHICLES



YTD January Units'000, Variation and Vehicle Penetration over Sales

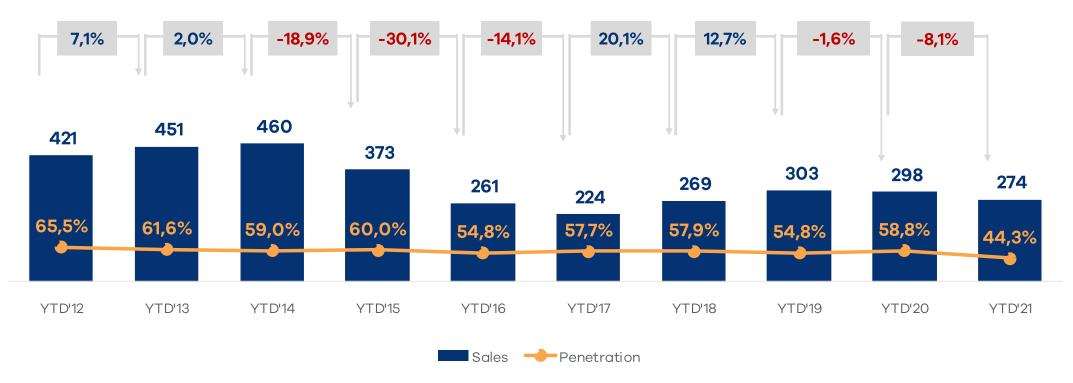


Source Sales: Fenabrave

#### OPERATING PERFORMANCE | FINANCING VS. SALES | NEW VEHICLES



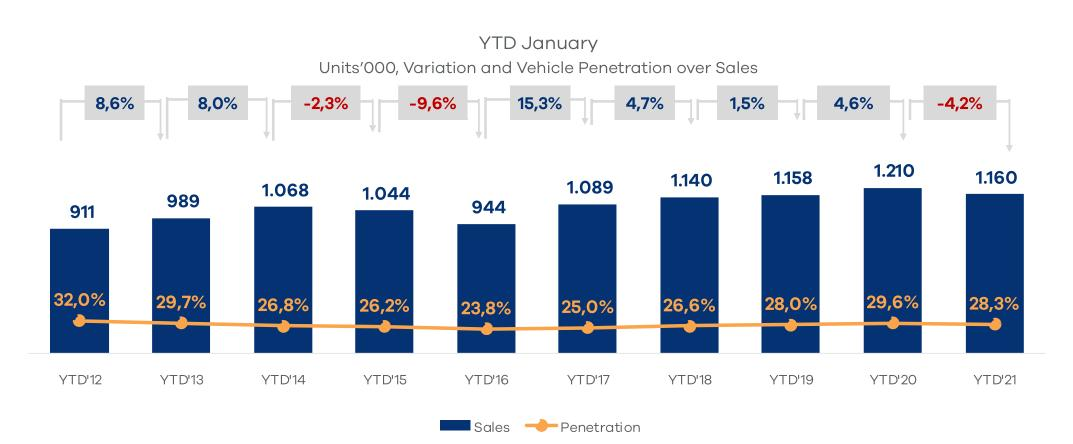
YTD January
Units'000, Variation and Vehicle Penetration over Sales



Source Sales: Fenabrave

### OPERATING PERFORMANCE | FINANCING VS. SALES | USED VEHICLES





Source Sales: Fenabrave



### 3

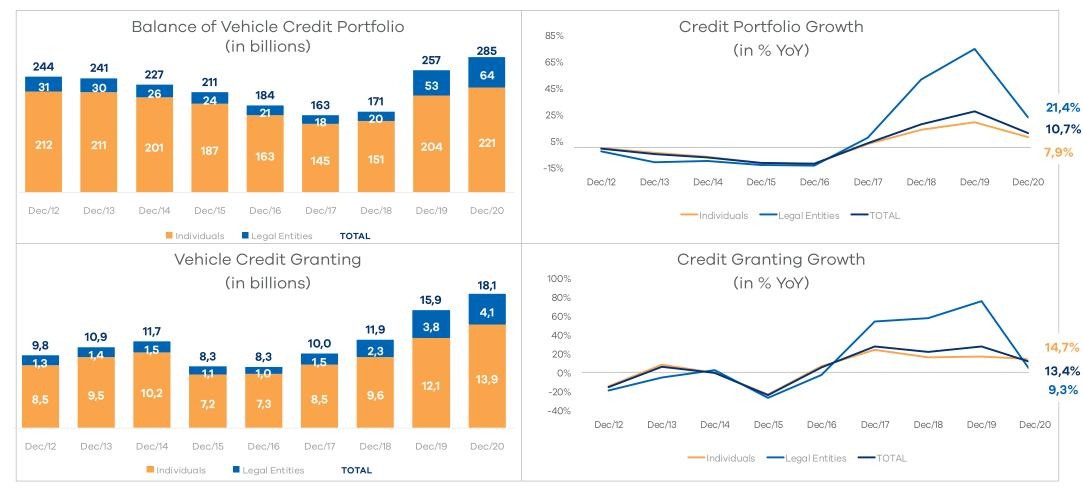
# CREDIT DATA ON VEHICLE PURCHASE

INFORMAÇÃO PÚBLICA

B3.COM.BR

### VEHICLE CREDIT | TOTAL | DECEMBER





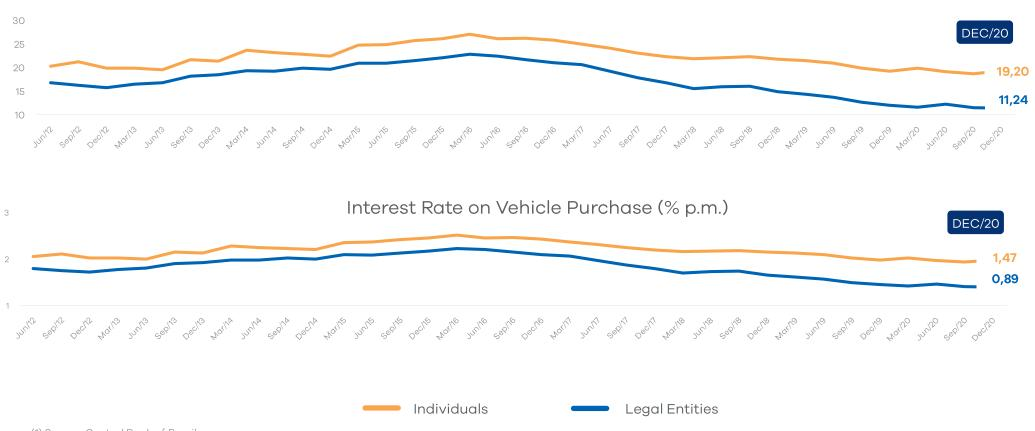
(1) Source: Central Bank of Brazil



### INTEREST RATE ON VEHICLE PURCHASE | INDIVIDUALS VS. LEGAL ENTITIES | DECEMBER



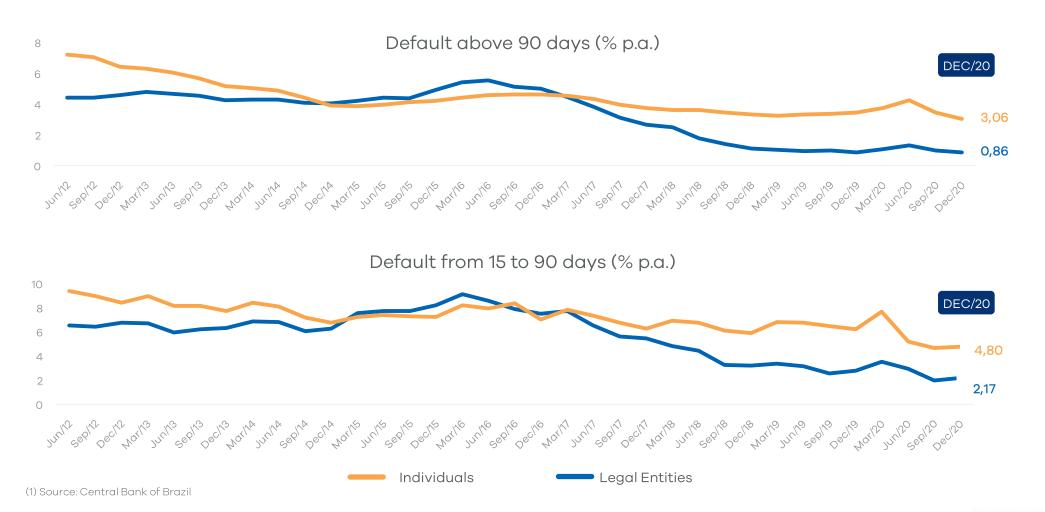
### Interest Rate on Vehicle Purchase (% p.a.)



(1) Source: Central Bank of Brazil

### DEFAULT ON VEHICLE FINANCING | INDIVIDUALS VS. LEGAL ENTITIES | DECEMBER







PLANEJAMENTO E INTELIGÊNCIA DE MERCADO | UNIDADE DE FINANCIAMENTOS