

Vehicle Financing Market

May/2022

INFORMAÇÃO PÚBLICA 1 B3.COM.BR

INTRODUCTION



The vehicle financing market structure was developed by B3 together with financial institutions as a solution to bring agility and security to the process of collateral provision in the Brazilian financial system.

SNG (National Liens System) is a system that manages the financial restrictions on motor vehicles, and its main objective is to provide banks, lending firms, leasing companies and purchasing pool administrators with information about vehicles offered as collateral in a credit transaction.

After SNG was created, fraud involving credit transactions for vehicle financing in the Brazilian market was virtually extinguished.

This file contains detailed information on the performance of the Brazilian vehicle financing market and on the penetration of financing on vehicle sales (source: Fenabrave) and comes as a complement to the vision of the vehicle credit portfolio (source: Central Bank of Brazil).



AGENDA

- VEHICLE FINANCING DATA
- YEHICLE FINANCING VS. SALES
- 3 CREDIT DATA ON VEHICLE PURCHASE



1

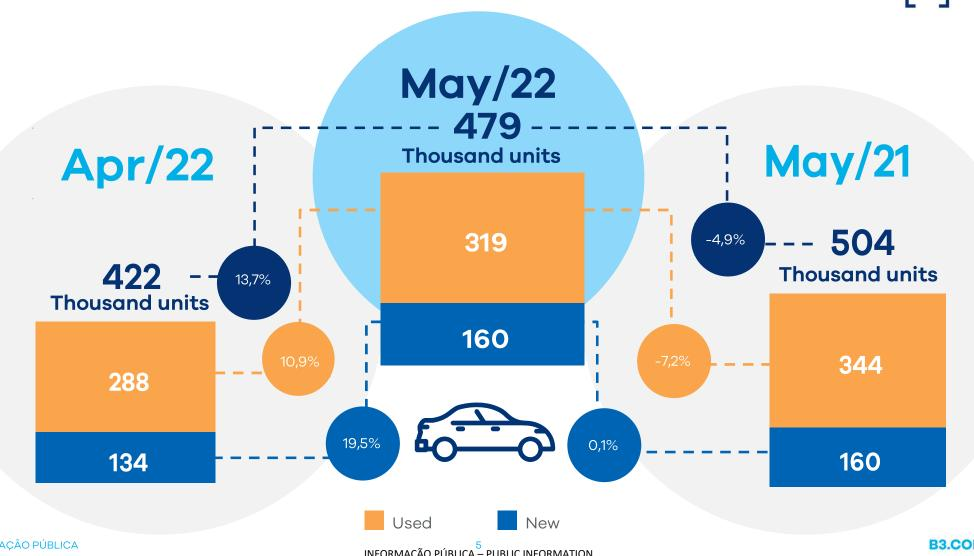
VEHICLE FINANCING DATA

INFORMAÇÃO PÚBLICA

B3.COM.BR



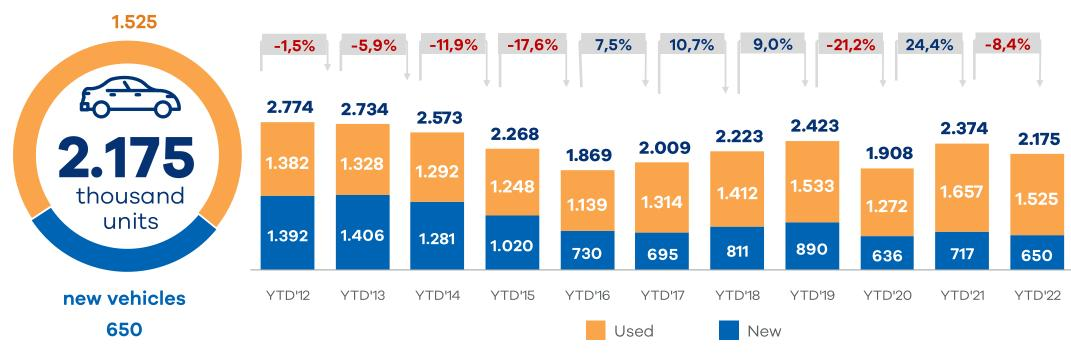




VEHICLE FINANCING QUANTITY | YTD 2022



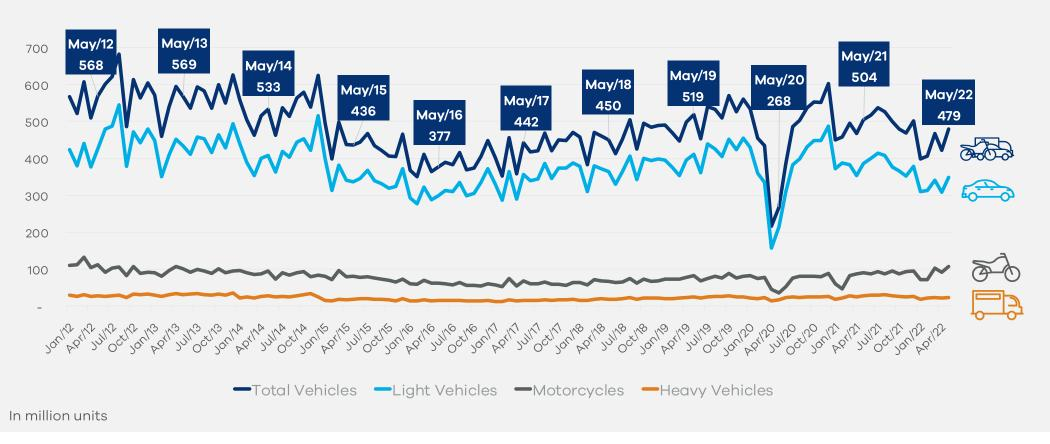




For YTD 2022 (until April), sales of financed vehicles totaled **2.175 thousand units**, including new and used vehicles comprising motorcycles, light and heavy vehicles. This figure showed a decrease of **8,4%** over 2021. This is equivalent to **199 thousand units** less than last year.



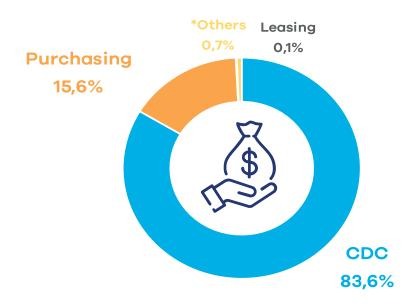
Evolution of the Vehicle Financing Market for the Months of May



VEHICLE FINANCING MODELS



Breakdown of vehicle financing models in May/2022



	UNITS'000 (MONTH/YEAR)			VARIATION %	
	May/22	May/21	Apr/22	May/22 vs. May/21	May/22 vs. Apr/22
CDC	401	433	354	-7,5%	13,1%
Purchasing	75	67	64	11,3%	16,8%
Leasing	1	1	1	-15,6%	-16,4%
*Others	3	3	3	16,8%	16,1%
Total	479	504	422	-4,9%	13,7%

^{*}Others: Reservation of Ownership and other financing modalities.

CDC (Direct Consumer Credit) is the most representative financing model among the other models – purchasing pool, leasing and others. In May 2022 it showed an decrease of **-7,5%** compared to May in the previous year.

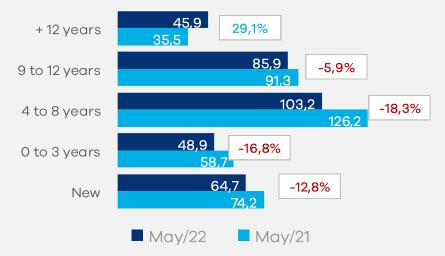
FINANCING PER TIME-OF-USE PERIOD AND PER TERM AND USE RANGE | LIGHT VEHICLES







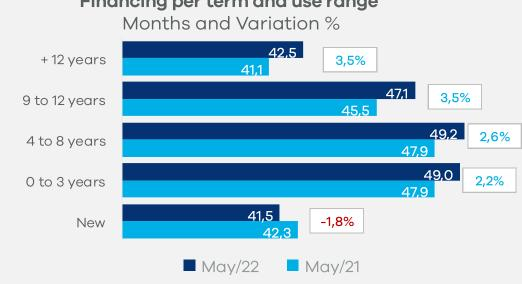
Financing per time-of-use period Units'000 and Variation %



GRAND TOTAL (in months)



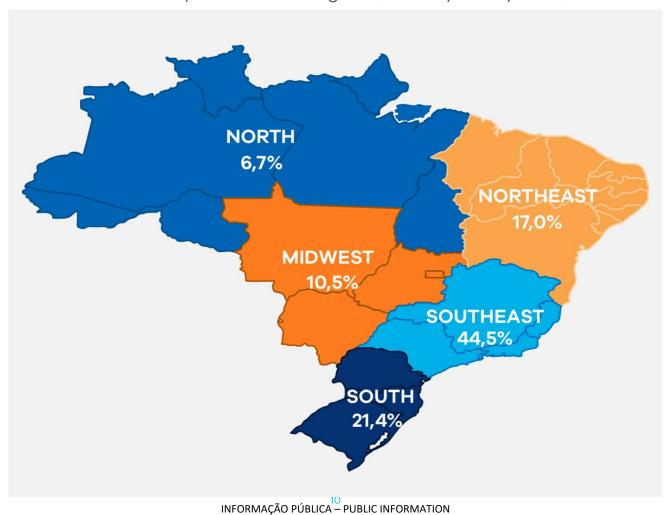
Financing per term and use range







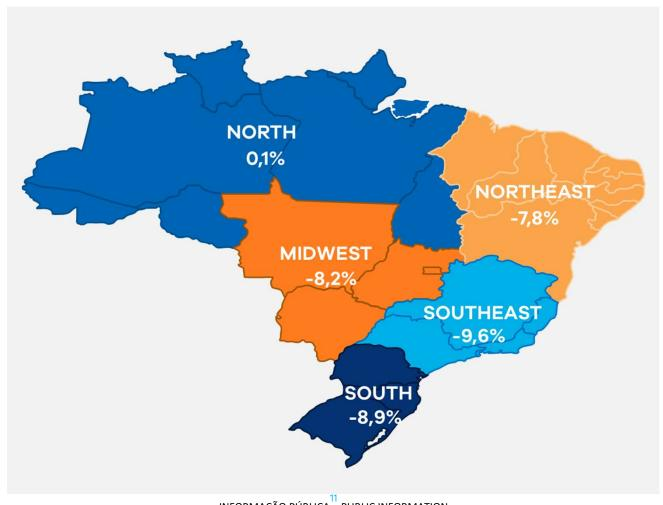
Breakdown per Brazilian Region (January – May 2022)







Variation per Brazilian Region (Jan - May 2022 vs. Jan - May 2021)





2

VEHICLE FINANCING VS. SALES

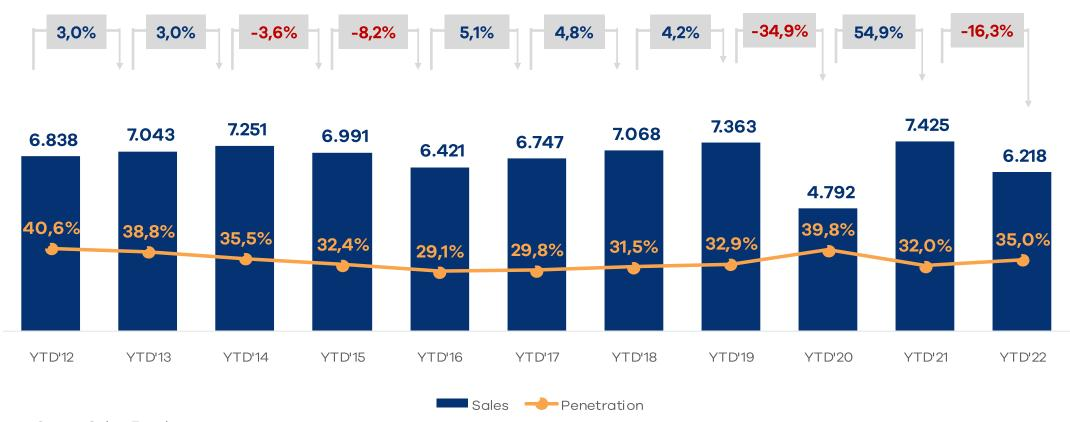
INFORMAÇÃO PÚBLICA

B3.COM.BR

OPERATING PERFORMANCE | FINANCING VS. SALES | TOTAL VEHICLES



YTD January - May
Units'000, Variation and Vehicle Penetration over Sales

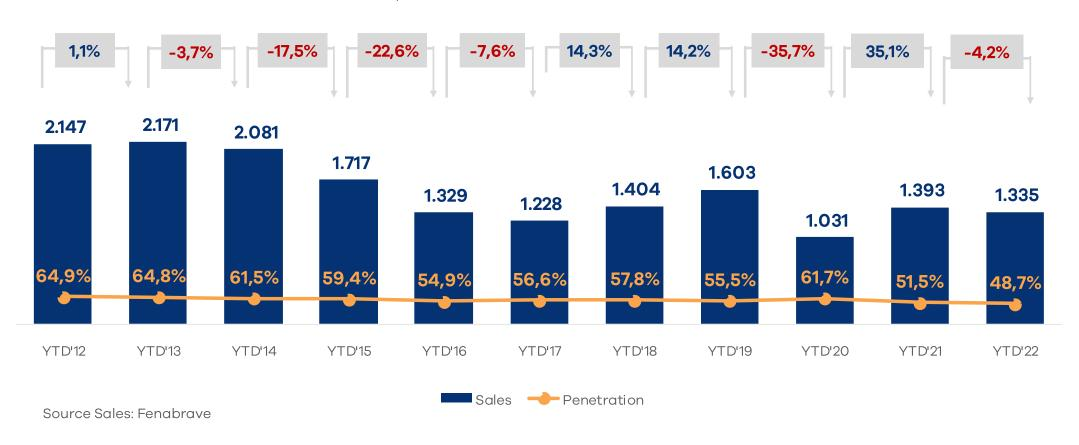


Source Sales: Fenabrave

OPERATING PERFORMANCE | FINANCING VS. SALES | NEW VEHICLES



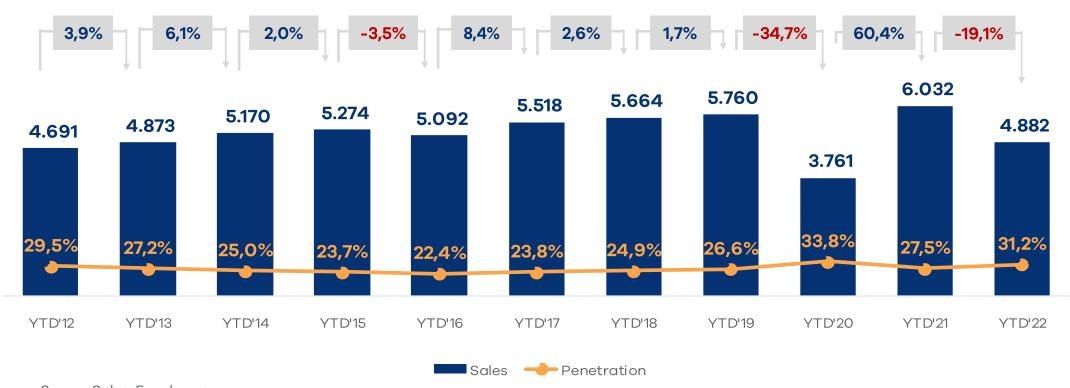
YTD January - May
Units'000, Variation and Vehicle Penetration over Sales



OPERATING PERFORMANCE | FINANCING VS. SALES | USED VEHICLES



YTD January - May
Units'000, Variation and Vehicle Penetration over Sales



Source Sales: Fenabrave



3

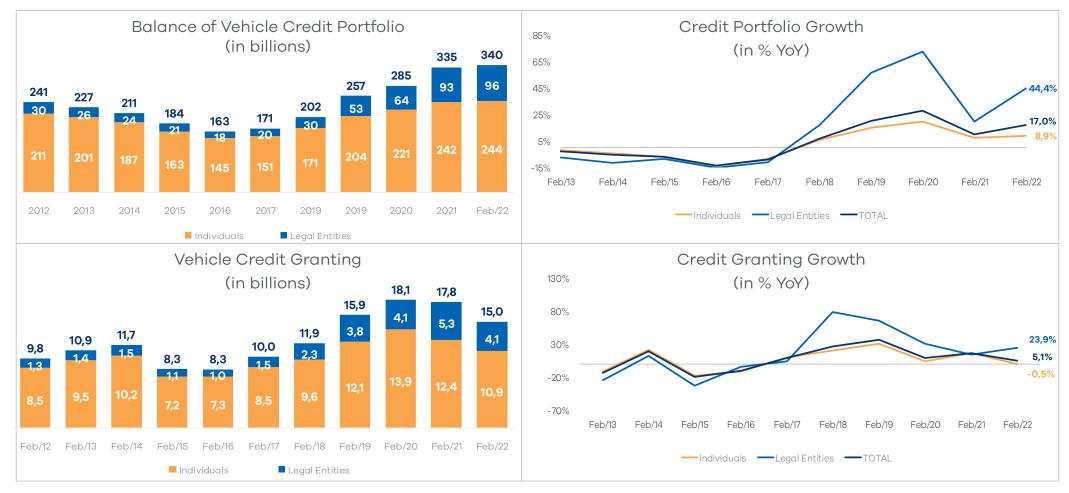
CREDIT DATA ON VEHICLE PURCHASE

INFORMAÇÃO PÚBLICA

B3.COM.BR

VEHICLE CREDIT | TOTAL | FEBRUARY





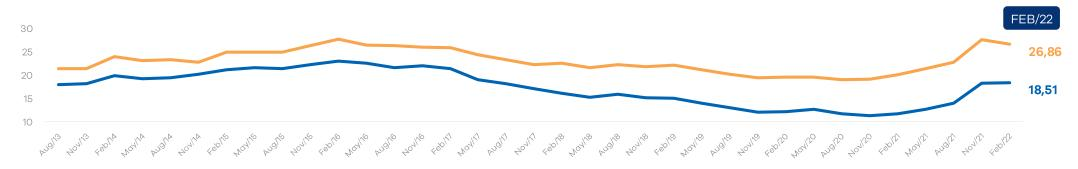
(1) Source: Central Bank of Brazil

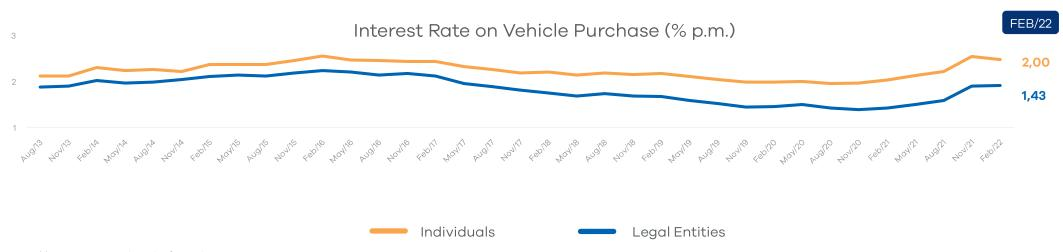


INTEREST RATE ON VEHICLE PURCHASE | INDIVIDUALS VS. LEGAL ENTITIES | FEBRUARY









(1) Source: Central Bank of Brazil

INFORMAÇÃO PÚBLICA

INFORMAÇÃO PÚBLICA – PUBLIC INFORMATION

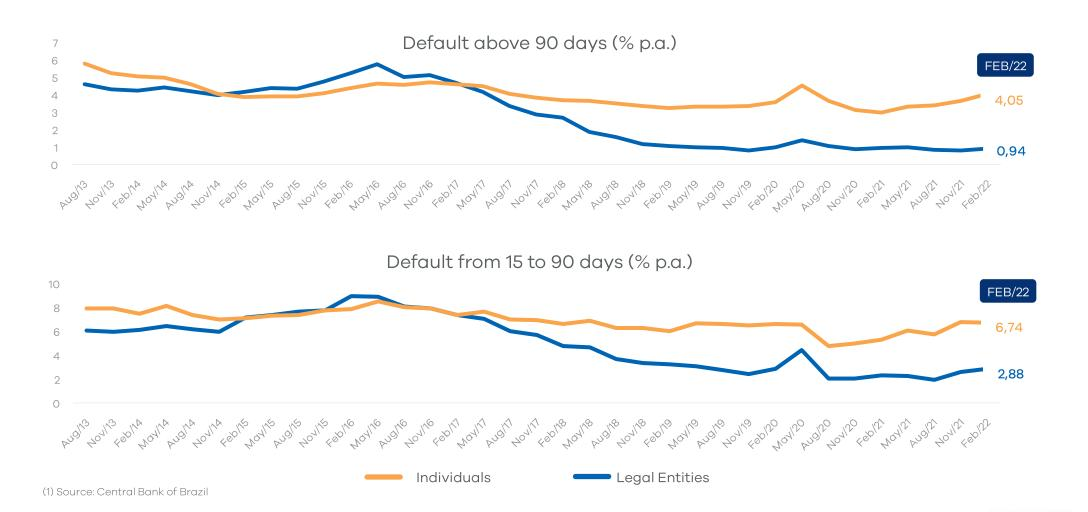


DEFAULT ON VEHICLE FINANCING | INDIVIDUALS VS. LEGAL ENTITIES | FEBRUARY

INFORMAÇÃO PÚBLICA



B3.COM.BR



INFORMAÇÃO PÚBLICA — PUBLIC INFORMATION



PLANEJAMENTO E INTELIGÊNCIA DE MERCADO | UNIDADE DE FINANCIAMENTOS