

Vehicle Financing Market

October/2020

INFORMAÇÃO PÚBLICA 1 B3.COM.BR

INTRODUCTION



The vehicle financing market structure was developed by B3 together with financial institutions as a solution to bring agility and security to the process of collateral provision in the Brazilian financial system.

SNG (National Liens System) is a system that manages the financial restrictions on motor vehicles, and its main objective is to provide banks, lending firms, leasing companies and purchasing pool administrators with information about vehicles offered as collateral in a credit transaction.

After SNG was created, fraud involving credit transactions for vehicle financing in the Brazilian market was virtually extinguished.

This file contains detailed information on the performance of the Brazilian vehicle financing market and on the penetration of financing on vehicle sales (source: Fenabrave) and comes as a complement to the vision of the vehicle credit portfolio (source: Central Bank of Brazil).



AGENDA

- VEHICLE FINANCING DATA
- YEHICLE FINANCING VS. SALES
- 3 CREDIT DATA ON VEHICLE PURCHASE



1

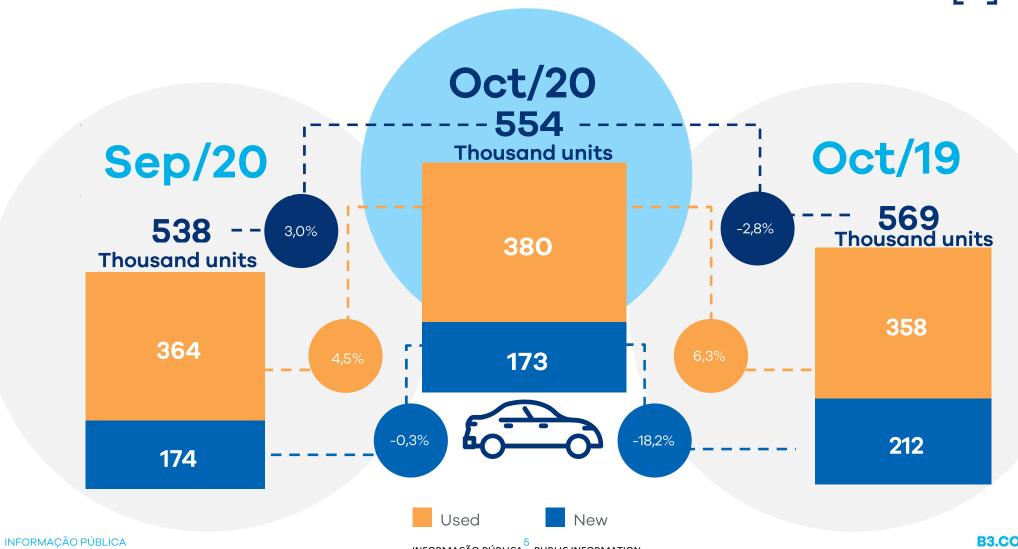
VEHICLE FINANCING DATA

INFORMAÇÃO PÚBLICA

B3.COM.BR

VEHICLE FINANCING QUANTITY



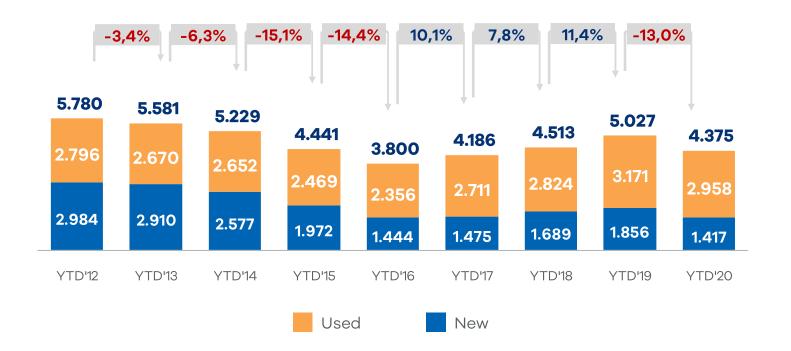


VEHICLE FINANCING QUANTITY | YTD 2020







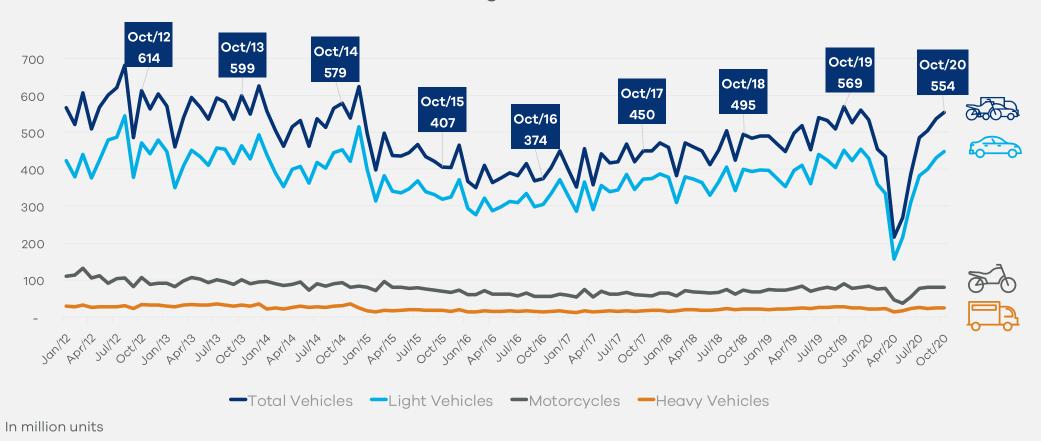


For YTD 2020 (until October), sales of financed vehicles totaled **4,375 thousand units**, including new and used vehicles comprising motorcycles, light and heavy vehicles. This figure showed a decrease of **-13,0%** over 2019. This is equivalent to **652 thousand units** less than last year.

VEHICLE FINANCING QUANTITY | FOR OCTOBER



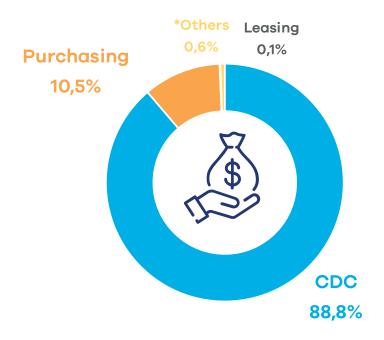
Evolution of the Vehicle Financing Market for the Months of October



VEHICLE FINANCING MODELS



Breakdown of vehicle financing models in October 2020



	UNITS'000 (MONTH/YEAR)			VARIATION %	
	Oct'20	Oct'19	Sep'20	Oct'20 vs. Oct'19	Oct'20 vs. Sep'20
CDC	491	497	476	-1,2%	3,1%
Purchasing	58	66	57	-11,1%	3,3%
Leasing	1	2	1	-75,7%	-14,3%
*Others	3	4	4	-18,5%	-15,1%
Total	554	569	538	-2,8%	3,0%

^{*}Others: Reservation of Ownership and other financing modalities.

CDC (Direct Consumer Credit) is the most representative financing model among the other models – purchasing pool, leasing and others. In October 2020 it showed an decrease of -1,2% compared to October in the previous year.

FINANCING PER TIME-OF-USE PERIOD AND PER TERM AND USE RANGE | LIGHT VEHICLES





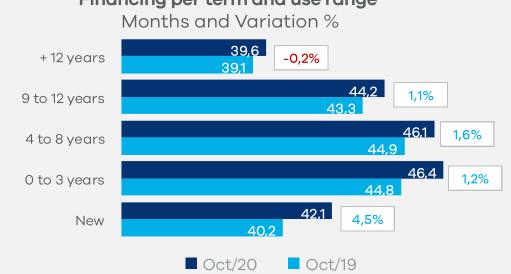


Financing per time-of-use period Units'000 and Variation % 23,3% + 12 years 80,1 19,0% 9 to 12 years 156,4 -3,2% 4 to 8 years 14,0% 0 to 3 years 99,7 -20,8% New 126,0 Oct/20 Oct/19

GRAND TOTAL (in months)



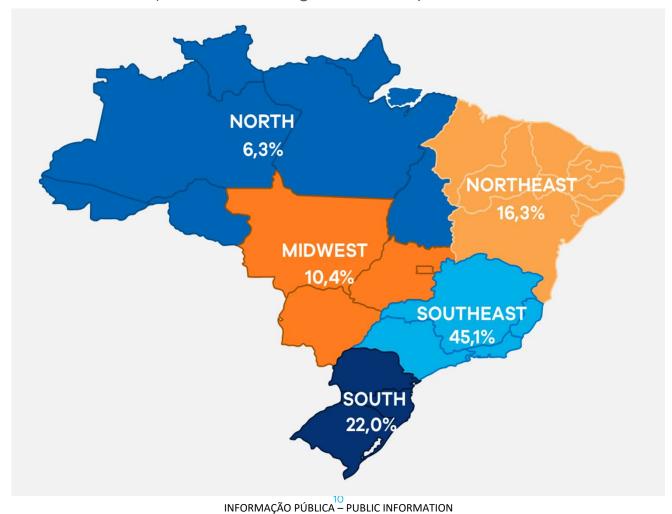
Financing per term and use range







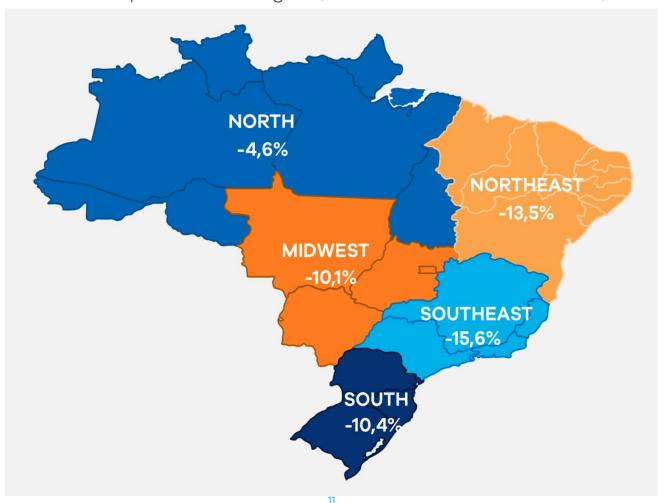
Breakdown per Brazilian Region (January-October 2020)



FINANCING PER BRAZILIAN REGION | VARIATION % PER BRAZILIAN REGION 2020 VS 2019 (JANUARY-OCTOBER)



Variation per Brazilian Region (Jan-Oct 2020 vs. Jan-Oct 2019)





2

VEHICLE FINANCING VS. SALES

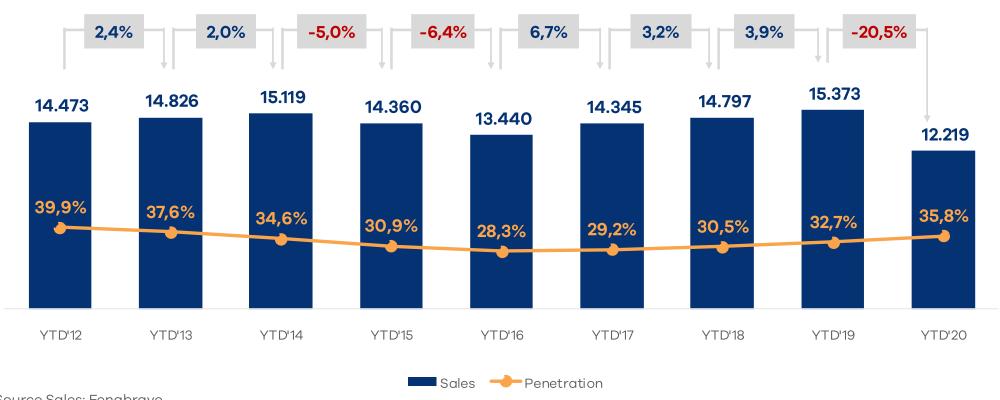
INFORMAÇÃO PÚBLICA

B3.COM.BR

OPERATING PERFORMANCE | FINANCING VS. SALES | TOTAL VEHICLES



YTD January-October Units'000, Variation and Vehicle Penetration over Sales

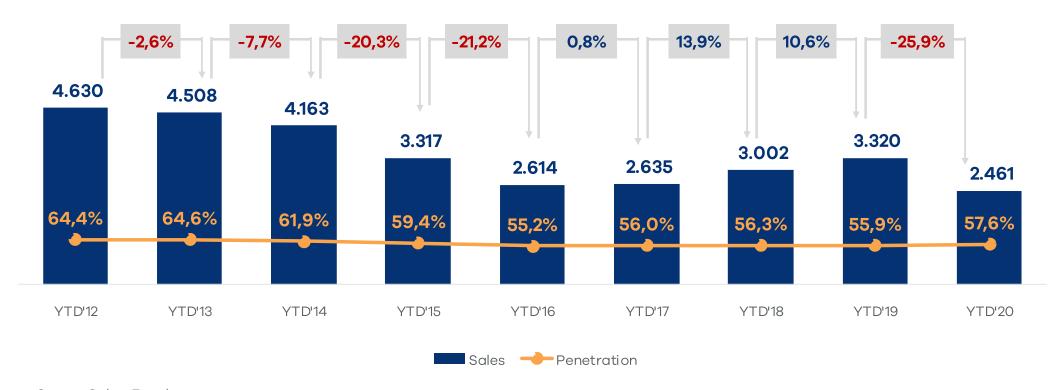


Source Sales: Fenabrave

OPERATING PERFORMANCE | FINANCING VS. SALES | NEW VEHICLES



YTD January-October
Units'000, Variation and Vehicle Penetration over Sales



Source Sales: Fenabrave

OPERATING PERFORMANCE | FINANCING VS. SALES | USED VEHICLES



YTD January-October





Source Sales: Fenabrave



3

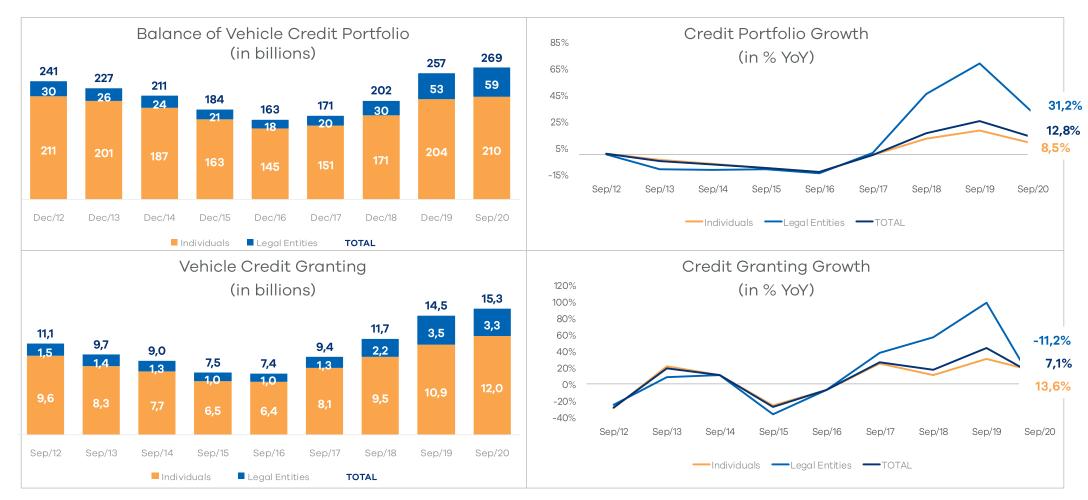
CREDIT DATA ON VEHICLE PURCHASE

INFORMAÇÃO PÚBLICA

B3.COM.BR

VEHICLE CREDIT | TOTAL | SEPTEMBER





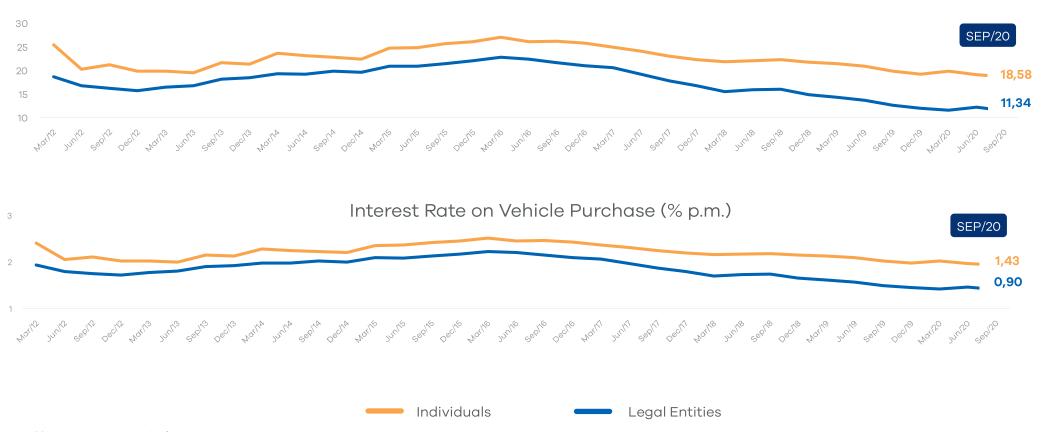
(1) Source: Central Bank of Brazil



INTEREST RATE ON VEHICLE PURCHASE | INDIVIDUALS VS. LEGAL ENTITIES | SEPTEMBER



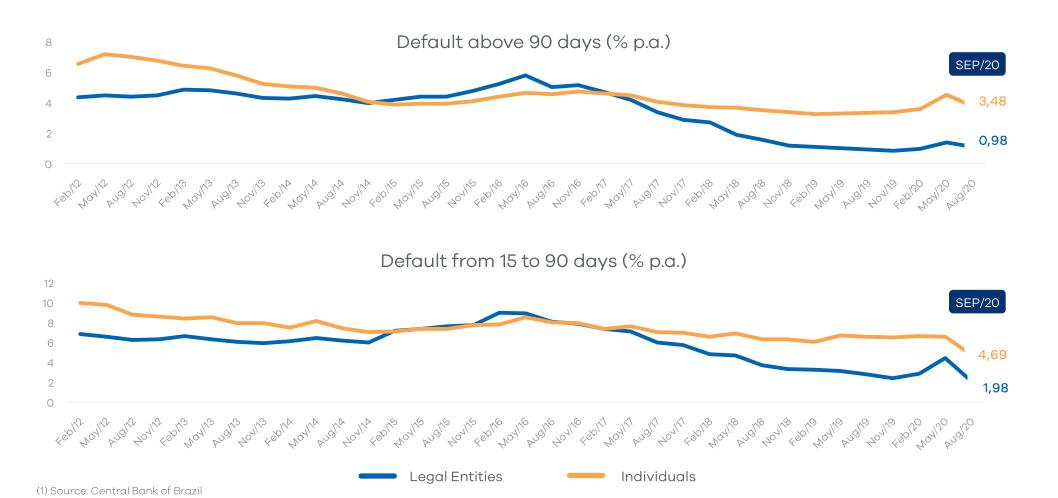
Interest Rate on Vehicle Purchase (% p.a.)



(1) Source: Central Bank of Brazil

DEFAULT ON VEHICLE FINANCING | INDIVIDUALS VS. LEGAL ENTITIES | SEPTEMBER







PLANEJAMENTO E INTELIGÊNCIA DE MERCADO | UNIDADE DE FINANCIAMENTOS