

Vehicle Financing Market

October/2021

INFORMAÇÃO PÚBLICA 1 B3.COM.BR

INTRODUCTION



The vehicle financing market structure was developed by B3 together with financial institutions as a solution to bring agility and security to the process of collateral provision in the Brazilian financial system.

SNG (National Liens System) is a system that manages the financial restrictions on motor vehicles, and its main objective is to provide banks, lending firms, leasing companies and purchasing pool administrators with information about vehicles offered as collateral in a credit transaction.

After SNG was created, fraud involving credit transactions for vehicle financing in the Brazilian market was virtually extinguished.

This file contains detailed information on the performance of the Brazilian vehicle financing market and on the penetration of financing on vehicle sales (source: Fenabrave) and comes as a complement to the vision of the vehicle credit portfolio (source: Central Bank of Brazil).



AGENDA

- VEHICLE FINANCING DATA
- YEHICLE FINANCING VS. SALES
- 3 CREDIT DATA ON VEHICLE PURCHASE



1

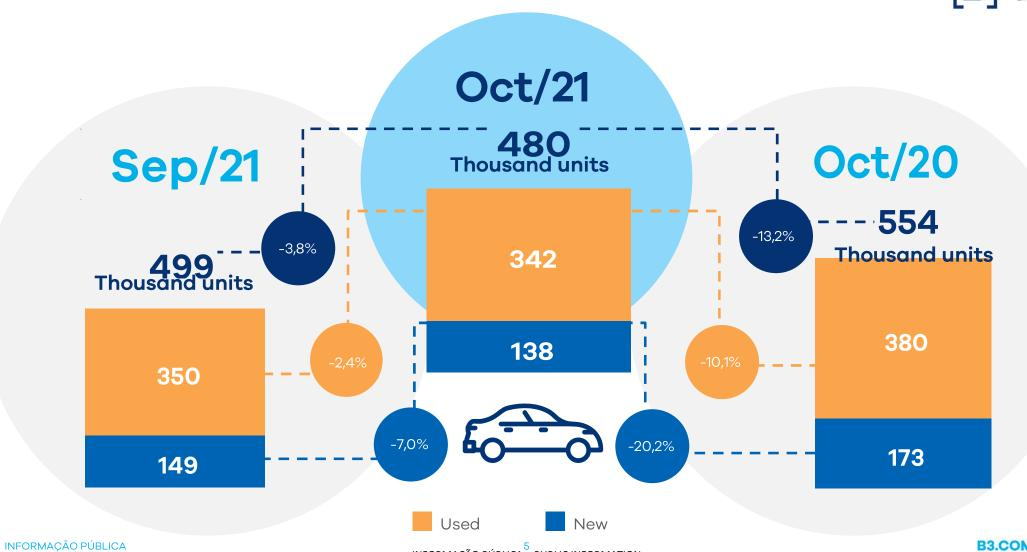
VEHICLE FINANCING DATA

INFORMAÇÃO PÚBLICA

B3.COM.BR







VEHICLE FINANCING QUANTITY | YTD 2021



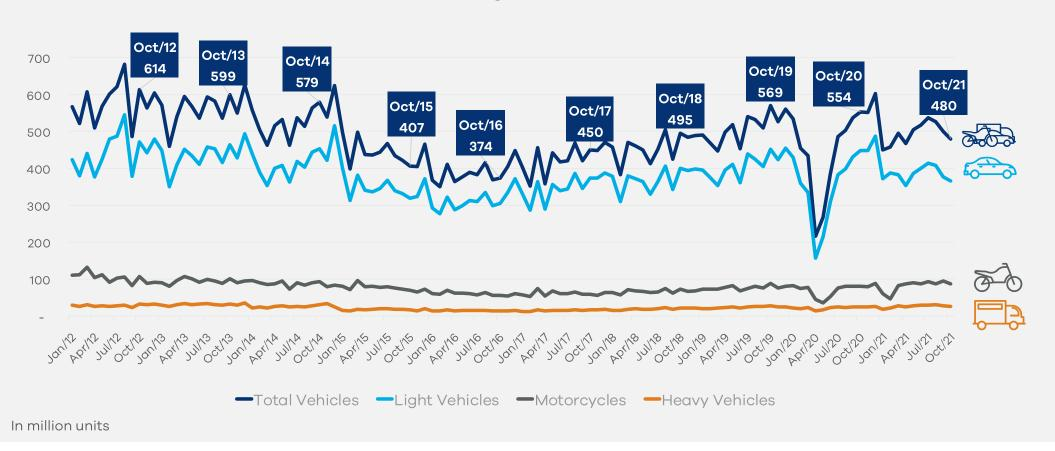


For YTD 2021 (until October), sales of financed vehicles totaled **4.934 thousand units**, including new and used vehicles comprising motorcycles, light and heavy vehicles. This figure showed a increase of **12,8%** over 2020. This is equivalent to **559 thousand units** more than last year.

VEHICLE FINANCING QUANTITY | FOR OCTOBER



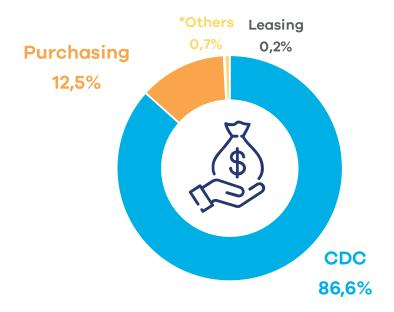
Evolution of the Vehicle Financing Market for the Months of October



VEHICLE FINANCING MODELS



Breakdown of vehicle financing models in October 2021



	UNITS'000 (MONTH/YEAR)			VARIATION %	
				Oct/21	Oct/21
	Oct/21	Oct/20	Sep/21	VS.	VS.
				Oct/20	Sep/21
CDC	416	491	433	-15,3%	-3,9%
Purchasing	60	58	62	3,2%	-3,6%
Leasing	1	1	1	26,2%	-17,2%
*Others	3	3	3	1,6%	8,9%
Total	480	554	499	-13,2%	-3,8%

^{*}Others: Reservation of Ownership and other financing modalities.

CDC (Direct Consumer Credit) is the most representative financing model among the other models – purchasing pool, leasing and others. In October 2021 it showed an decrease of 9,2% compared to October in the previous year.

FINANCING PER TIME-OF-USE PERIOD AND PER TERM AND USE RANGE | LIGHT VEHICLES





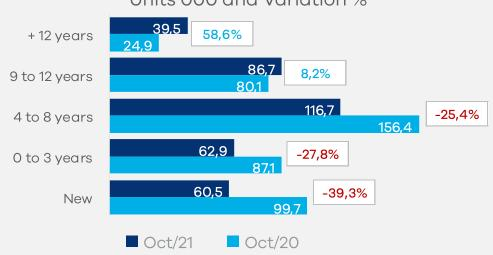


GRAND TOTAL (in months)



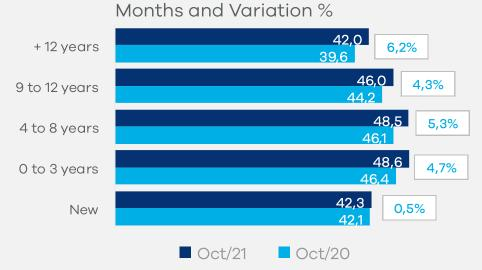
Financing per time-of-use period





Financing per term and use range

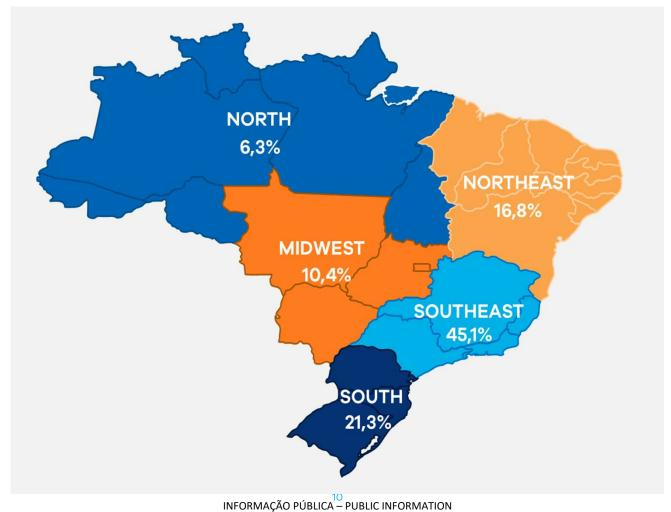








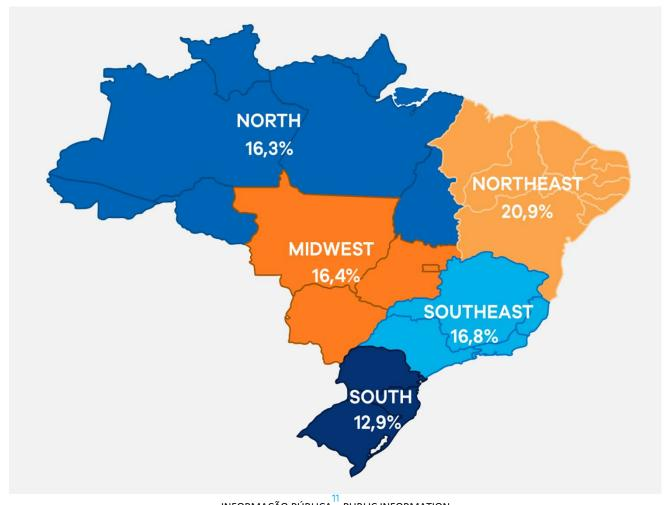
Breakdown per Brazilian Region (January - October 2021)







Variation per Brazilian Region (Jan - Oct 2021 vs. Jan - Oct 2020)





2

VEHICLE FINANCING VS. SALES

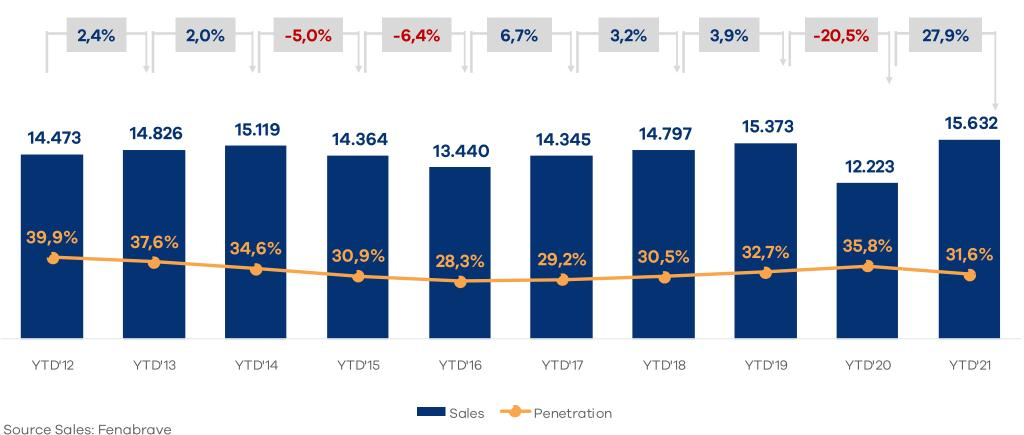
INFORMAÇÃO PÚBLICA

B3.COM.BR

OPERATING PERFORMANCE | FINANCING VS. SALES | TOTAL VEHICLES



YTD January - October Units'000, Variation and Vehicle Penetration over Sales

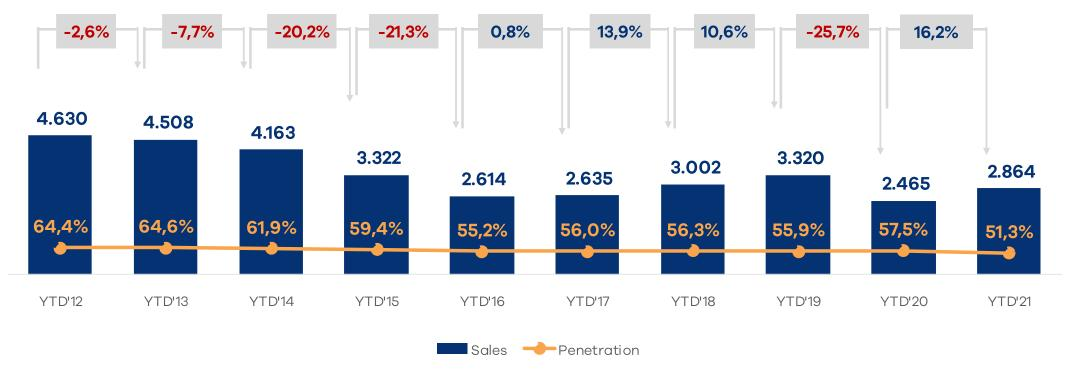




OPERATING PERFORMANCE | FINANCING VS. SALES | NEW VEHICLES



YTD January - October Units'000, Variation and Vehicle Penetration over Sales



Source Sales: Fenabrave

OPERATING PERFORMANCE | FINANCING VS. SALES | USED VEHICLES







Source Sales: Fenabrave



3

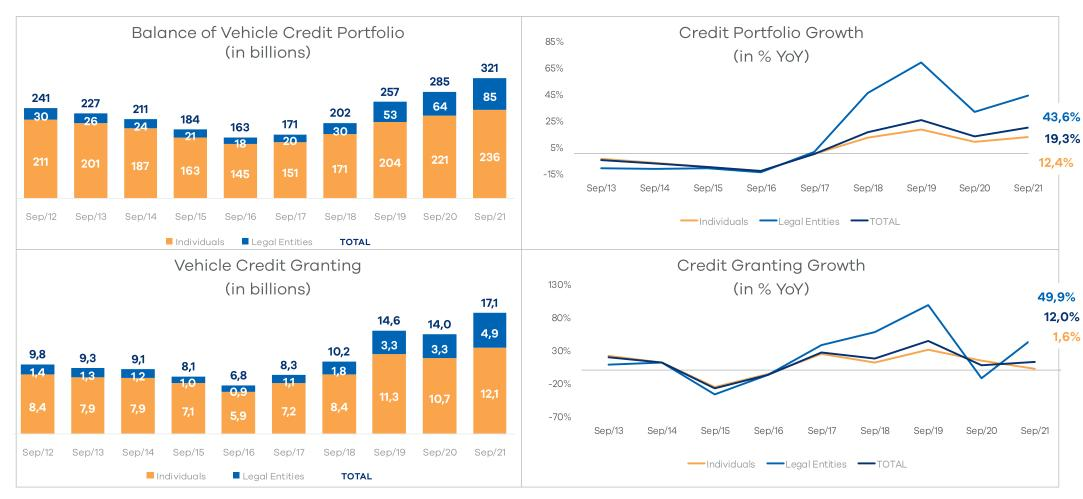
CREDIT DATA ON VEHICLE PURCHASE

INFORMAÇÃO PÚBLICA

B3.COM.BR

VEHICLE CREDIT | TOTAL | SEPTEMBER





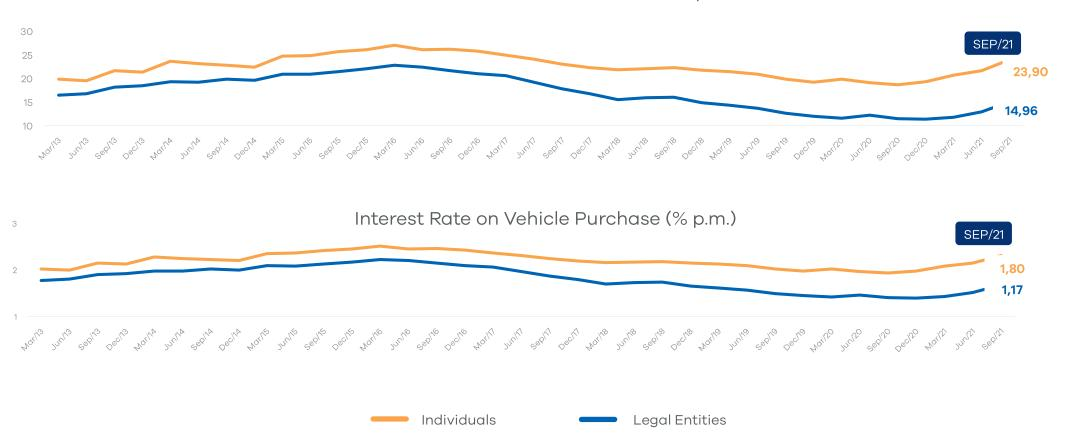
(1) Source: Central Bank of Brazil



INTEREST RATE ON VEHICLE PURCHASE | INDIVIDUALS VS. LEGAL ENTITIES | SEPTEMBER



Interest Rate on Vehicle Purchase (% p.a.)



(1) Source: Central Bank of Brazil

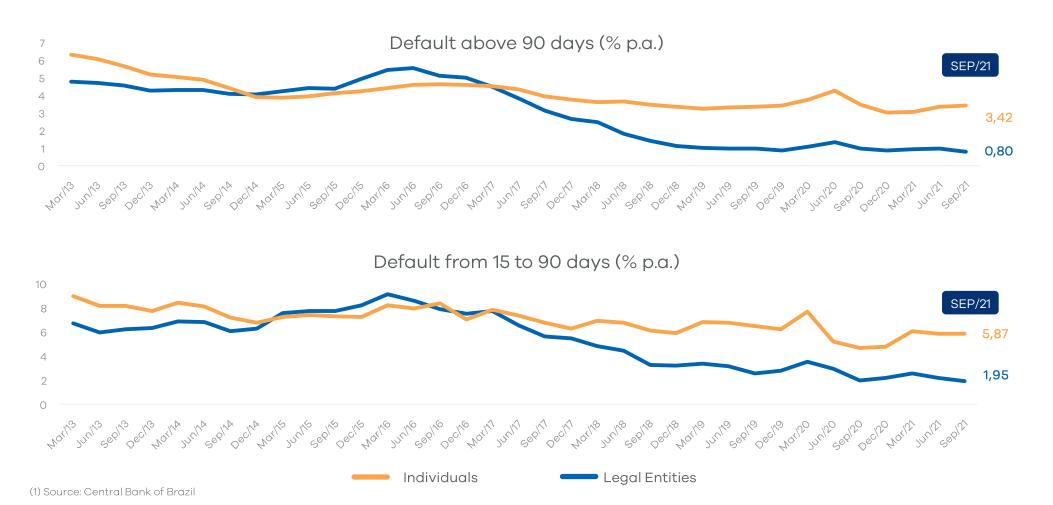
INFORMAÇÃO PÚBLICA

INFORMAÇÃO PÚBLICA – PUBLIC INFORMATION



DEFAULT ON VEHICLE FINANCING | INDIVIDUALS VS. LEGAL ENTITIES | SEPTEMBER







PLANEJAMENTO E INTELIGÊNCIA DE MERCADO | UNIDADE DE FINANCIAMENTOS