

Vehicle Financing Market

May/2021

INFORMAÇÃO PÚBLICA 1 B3.COM.BR

INTRODUCTION



The vehicle financing market structure was developed by B3 together with financial institutions as a solution to bring agility and security to the process of collateral provision in the Brazilian financial system.

SNG (National Liens System) is a system that manages the financial restrictions on motor vehicles, and its main objective is to provide banks, lending firms, leasing companies and purchasing pool administrators with information about vehicles offered as collateral in a credit transaction.

After SNG was created, fraud involving credit transactions for vehicle financing in the Brazilian market was virtually extinguished.

This file contains detailed information on the performance of the Brazilian vehicle financing market and on the penetration of financing on vehicle sales (source: Fenabrave) and comes as a complement to the vision of the vehicle credit portfolio (source: Central Bank of Brazil).



AGENDA

- VEHICLE FINANCING DATA
- YEHICLE FINANCING VS. SALES
- 3 CREDIT DATA ON VEHICLE PURCHASE



1

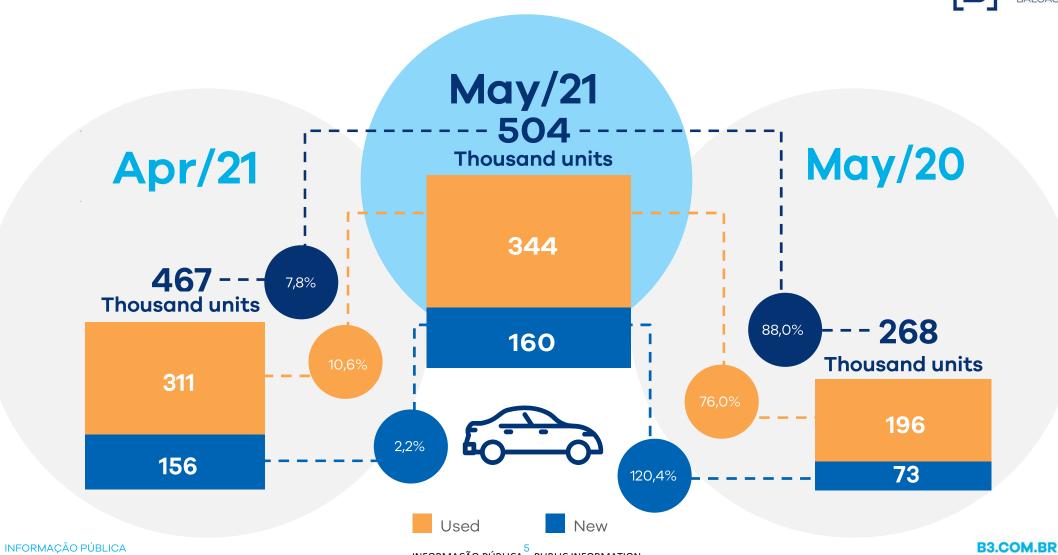
VEHICLE FINANCING DATA

INFORMAÇÃO PÚBLICA

B3.COM.BR



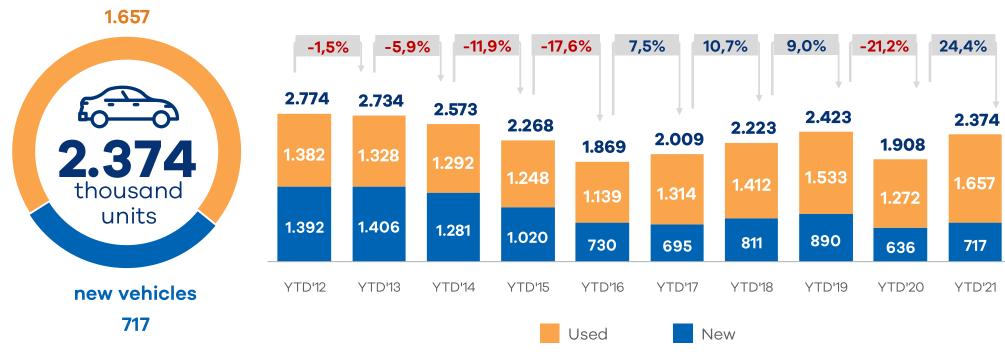




VEHICLE FINANCING QUANTITY | YTD 2021



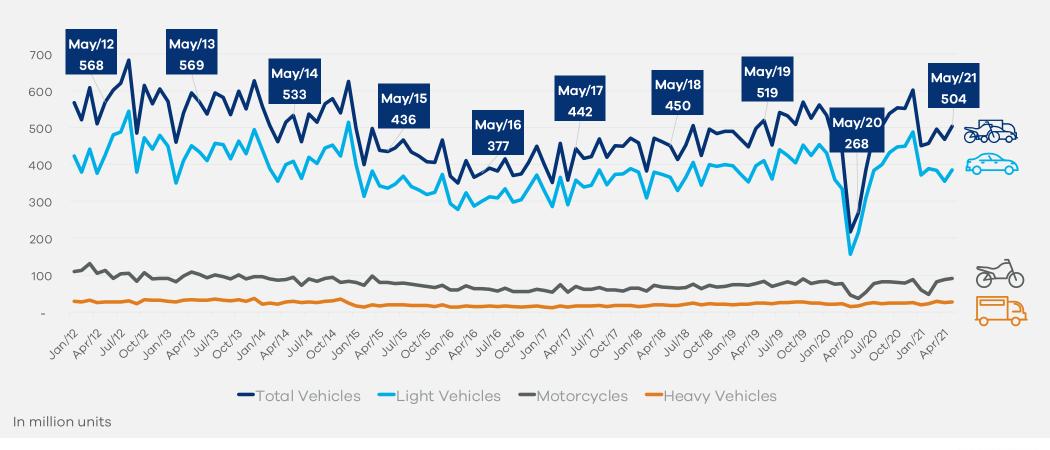




For YTD 2021 (until May, sales of financed vehicles totaled **2.374 thousand units**, including new and used vehicles comprising motorcycles, light and heavy vehicles. This figure showed a increase of **24,4%** over 2020. This is equivalent to **466 thousand units** more than last year.



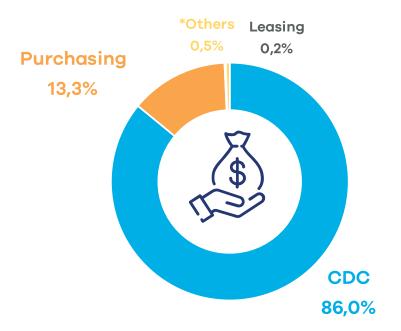
Evolution of the Vehicle Financing Market for the Months of May



VEHICLE FINANCING MODELS



Breakdown of vehicle financing models in May 2021



	UNITS'000 (MONTH/YEAR)			VARIATION %	
	May'21	May'20	Apr'21	May'21 vs. May'20	May'21 vs. Apr'21
CDC	433	231	401	87,4%	8,0%
Purchasing	67	34	63	95,7%	6,4%
Leasing	1	0	1	145,3%	-1,6%
*Others	3	2	2	27,0%	14,1%
Total	504	268	467	88,0%	7,8%

^{*}Others: Reservation of Ownership and other financing modalities.

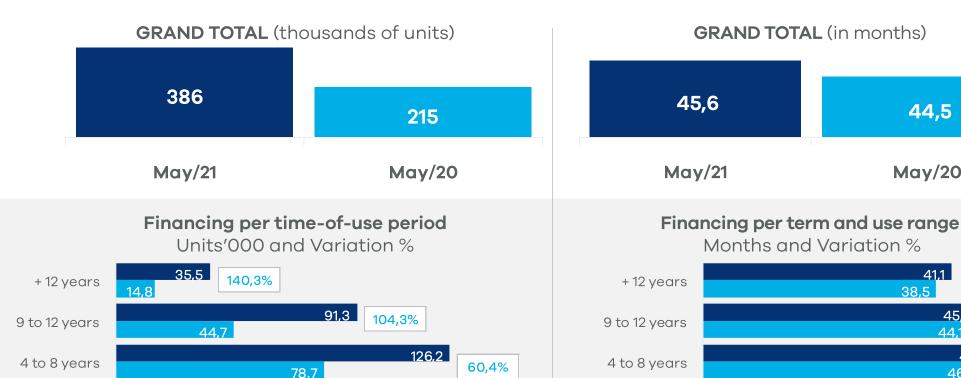
CDC (Direct Consumer Credit) is the most representative financing model among the other models – purchasing pool, leasing and others. In May 2021 it showed an increase of 87,4% compared to May in the previous year.

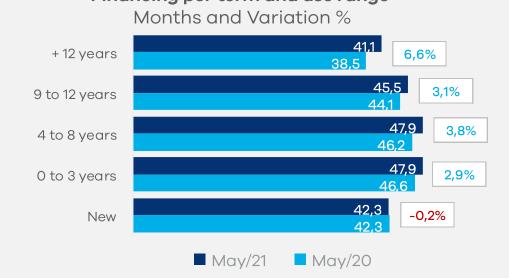
FINANCING PER TIME-OF-USE PERIOD AND PER TERM AND USE RANGE | LIGHT VEHICLES



44,5

May/20





New

0 to 3 years

58,7

34,9

41,9

May/21

68,1%

76,9%

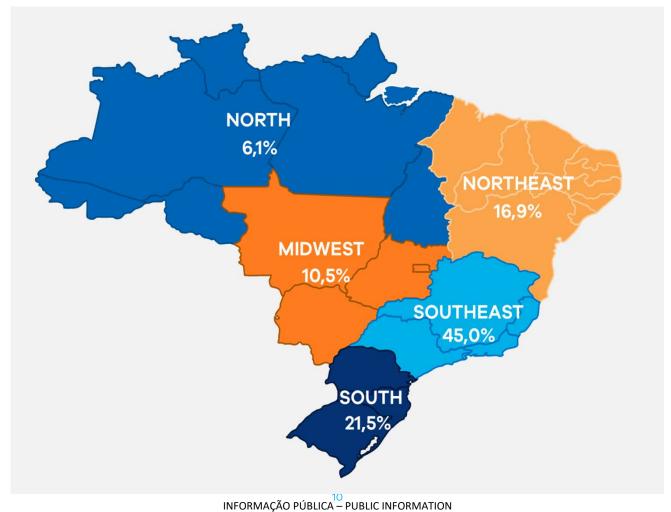
May/20

74,2





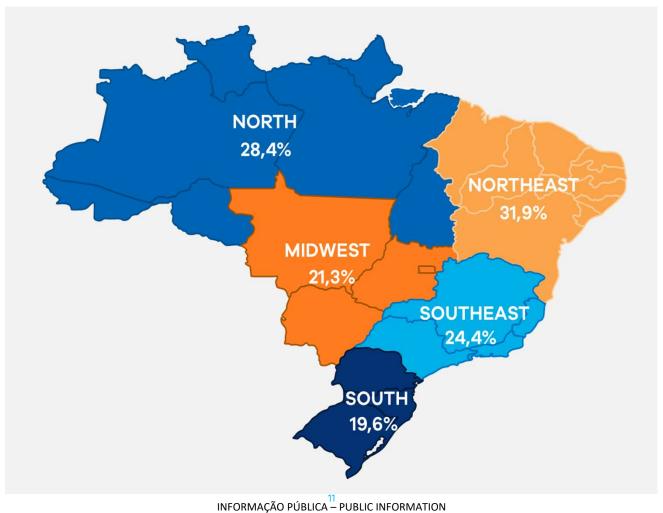
Breakdown per Brazilian Region (January - May 2021)







Variation per Brazilian Region (Jan - May 2021 vs. Jan - May 2020)





2

VEHICLE FINANCING VS. SALES

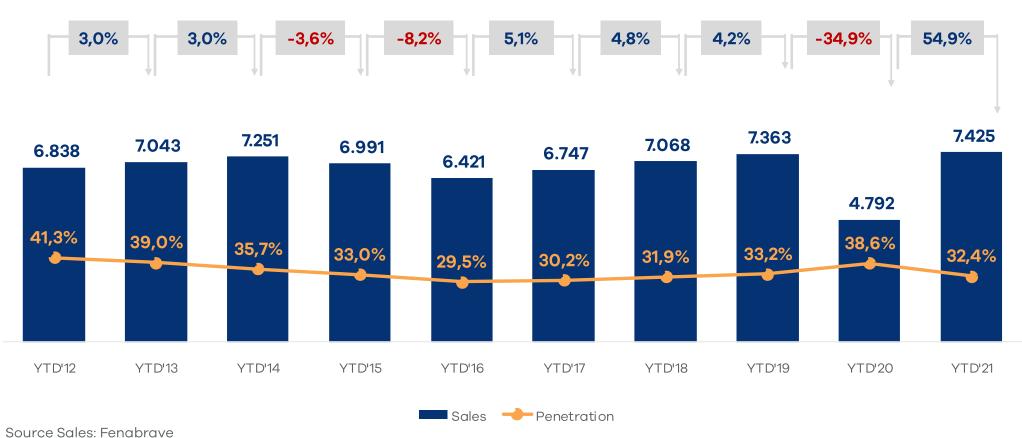
INFORMAÇÃO PÚBLICA

B3.COM.BR

OPERATING PERFORMANCE | FINANCING VS. SALES | TOTAL VEHICLES



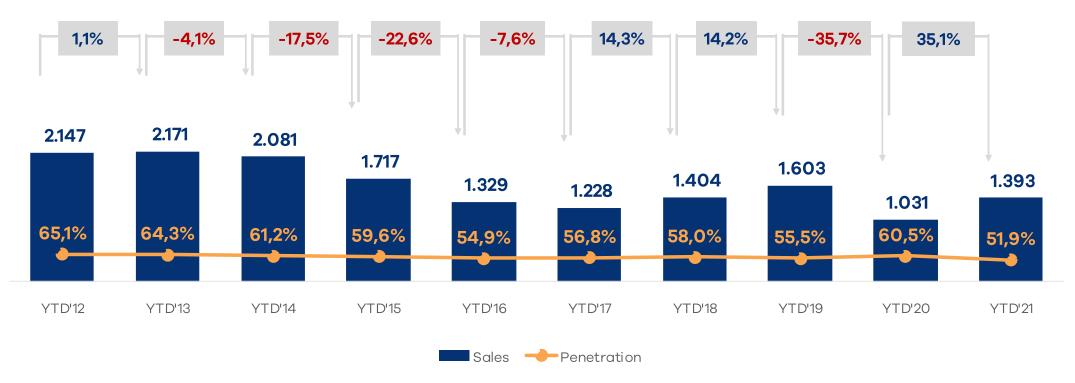
YTD January - May Units'000, Variation and Vehicle Penetration over Sales



OPERATING PERFORMANCE | FINANCING VS. SALES | NEW VEHICLES



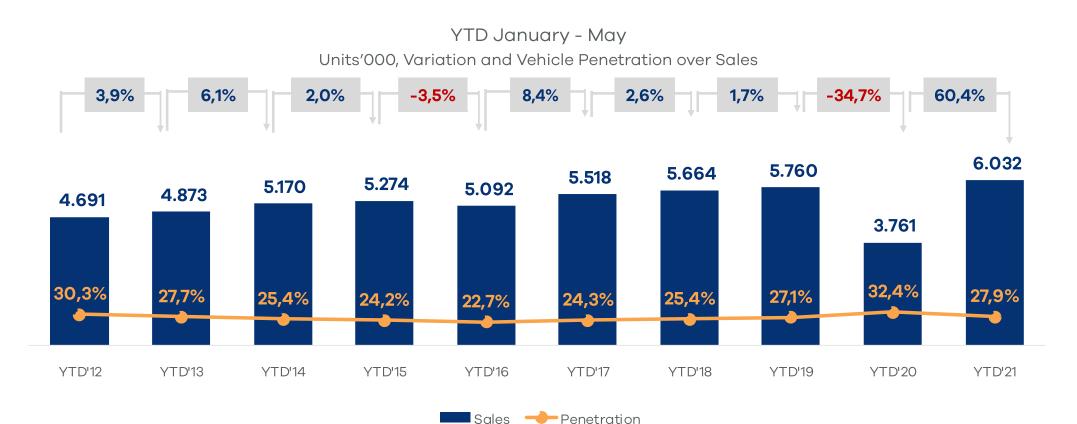
YTD January - May
Units'000, Variation and Vehicle Penetration over Sales



Source Sales: Fenabrave

OPERATING PERFORMANCE | FINANCING VS. SALES | USED VEHICLES





Source Sales: Fenabrave



3

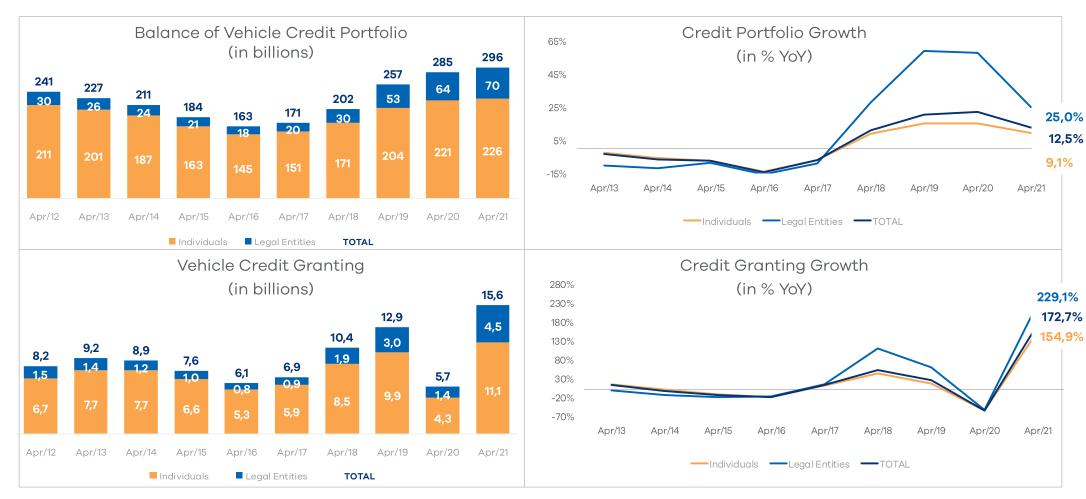
CREDIT DATA ON VEHICLE PURCHASE

INFORMAÇÃO PÚBLICA

B3.COM.BR

VEHICLE CREDIT | TOTAL | APRIL





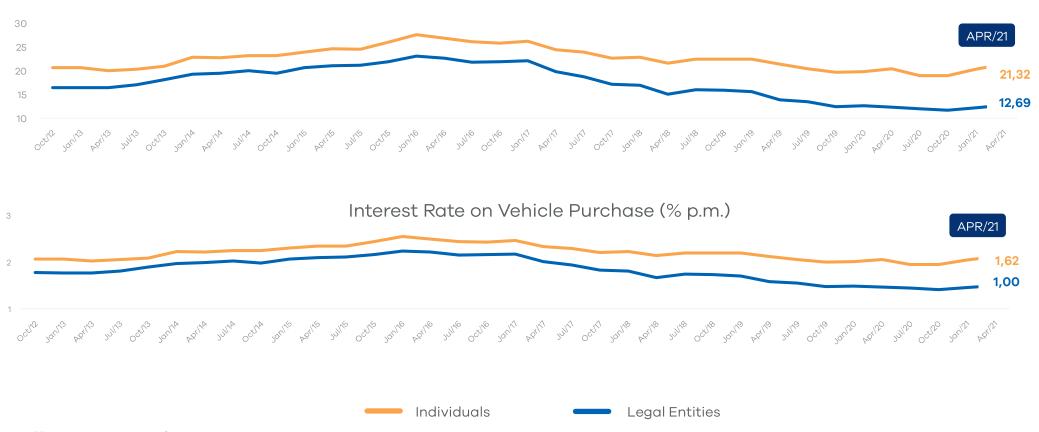
(1) Source: Central Bank of Brazil



INTEREST RATE ON VEHICLE PURCHASE | INDIVIDUALS VS. LEGAL ENTITIES | APRIL



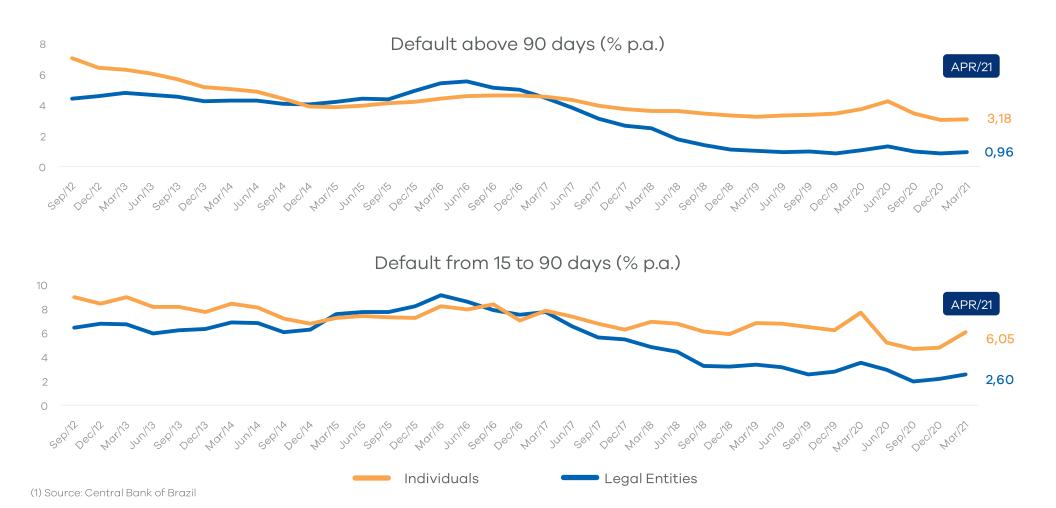
Interest Rate on Vehicle Purchase (% p.a.)



(1) Source: Central Bank of Brazil

DEFAULT ON VEHICLE FINANCING | INDIVIDUALS VS. LEGAL ENTITIES | APRIL







PLANEJAMENTO E INTELIGÊNCIA DE MERCADO | UNIDADE DE FINANCIAMENTOS